OWNER'S HANDBOOK

FOR

BUKH MARINE DIESEL LIFEBOAT ENGINE TYPE DV48 ME





BUKH A/S Aabenraavej 13 - 17 DK - 6340 Krusaa

Tel: +45 74 62 20 88 Fax: +45 74 62 74 07 E-mail: bukh@bukh.dk


www.bukh.dk


009W0227-R01 05-12-2013

CONTENTS

Pa	ge
Pictures for recognition of engine	
Introduction4	
Standard equipment	
Operating manual4	
Preparation for the first start5	
Before start5	
Electric start5	
Hand start5	
After start6	
Maneuvering 6	
Stopping the engine6	
Running in6	
Maintenance6	
Belt for alternator6	
Air inlet filter6	
Fuel filter6	
Fuel lift pump7	
Lubricating oil system7	
Change of oil7	
Recommended lubricating oil7	
Change of lubricating oil filter7	
Cooling water system7	
Seawater cooling7	
Exchange of zinc anode7	
Exchange of impeller7	
Freshwater cooling8	
Frost precautions8	
Electrical system 8	
Marine gear8	
Propeller equipment9	
Sail drive9	
Galvanic corrosion10)
Starting instructions)
Winter storage of the engine11	
Technical data for engine and gearbox12	
Recommended maintenance and checklist13	}
Irregular operation14	
Lubricating oil chart15	,
El-diagram16	;
DV48 installation17	,
List of representatives18	6
General Terms of Sale and Delivery22	

- 1. Lubricating oil filter
- 2. Oil pressure switch
- 3. Cooling water drain plug
- 4. Fuel filter
- 5. Dipstick for engine oil
- 6. Electric stop solenoid
- 7. Valve cover
- 8. Lubricating oil filling plug
- 9. Lifting fittings
- 10. Fuel lift pump
- 11. Turbocharger
- 12. Air filter with noise suppression
- 13. Electric multi plug
- 14. Dip stick for gear oil
- 15. Coupling flange for propeller shaft
- 16. Reversible engine mountings
- 17. Fuel pump
- 18. Control lever
- 19. Bracket for control cable
- 20. Cock
- 21. Bilge pump for change of lub. oil
- 22. Reverse-reduction gear
- 23. Bracket for reversing cable
- 24. Cooling water outlet
- 25. Exhaust
- 26. Cooling water temperature transmitter
- 27. Thermostat housing
- 28. Type plate
- 29. Cooling water filling plug
- 30. Expansion tank
- 31. Water cooled exhaust manifold
- 32. Alternator
- 33. Water drain plug for exhaust manifold
- 34. Tension device for V-belt
- 35. Reversing lever for gear
- 36. Cooling water pump
- 37. Zinc anode
- 38. Lubricating oil cooler
- 39. Cooling water inlet
- 40. Electric starter
- 41. Flywheel





009W0227-R01 - 3 -

INTRODUCTION

BASIC ENGINE CONFIGURATION:

The BUKH Marine Diesel engine is a four-stroke marine diesel engine with direct fuel injection and turbocharger and the following basic equipment:

Crankcase with oil pan, one-piece cylinder head with 2 valves per cylinder, forged crankshaft with counterweights, balance weights, cast iron connecting rods, light metal pistons, water-cooled exhaust manifold; all necessary pipework for exhaust, coolant, fuel and lubricating oil are fitted on engine.

A reverse/reduction gearbox with integrated thrust bearing is fitted on the engine.

No BUKH Diesel Engine is sent from the factory without having been thoroughly tested.

The tests have shown that the engine in all aspects is working satisfactorily and is generating its full power.

You will expect the engine to work reliably witout giving any problems, and to achieve this you are asked to follow the instructions in this manual. By so doing, you will get the best from your BUKH engine.

If a problem with the engine should arise, we ask you to apply to one of our distributors, who will always be ready to help you, having skilled personnel, necessary tools etc., and at the same time you will be sure that only original BUKH spare parts are used.

Do always use original BUKH spare parts.

When ordering spare parts from the distributor please state: Engine type and serial number, description and number of parts.

BUKH A/S

Powering Marine Safety

As BUKH A/S is always endeavouring to improve the engines, the specifications mentioned are subject to alterations without previous notice.

Read this instruction book thoroughly before starting your new BUKH Diesel Engine.

STANDARD EQUIPMENT for DV48ME

Turbo charger
Reverse-reduction gear
Decompression lever
Wet sump lubrication oil system
Full-flow lubrication oil filter
Automatic injection timing
Centrifugal governor
Seawater cooling with thermostat
Watercooled exhaust manifold
Lubricating oil cooler
Zinc anode protection
Air inlet filter and silencer
Fuel lift pump
Electric start

Operating remote panel with:

- a) Charging light
- b) Lub. oil pressure warning light
- c) Cooling water temp. warning light
- d) Push button for start and stop
- e) Audible warning

Fittings for remote control

Standard set of tools

Drain pump for lub. oil (built on engine)

Following documentation is delivered with the engine:

- 1. Operating manual with sparepart katalog
- 2. Test certificate

Flex. engine mounts (optional)

Stern gear (optional)

Raised hand start (optional)

OPERATING MANUAL

Charging alternator

Before the engine is put into use you are recommended to get familiar with the placing of the following components of engine and gear:

Fuel oil filter, lub oil filter and air intake filter, fuel lift pump with handle, zincrod in the crankcase and water-separator in the fuel pipe (if mounted).

Where is lub oil poured into engine and gear and where are the dipsticks placed? Where is fuel oil filled into the fuel tank and where is the drain plug placed? Where is the main switch?

Preparation before first start

- Pour lubricating oil through filling hole on top of valve cover.
 Check that oil level is between the marks on the dipstick, placed at the port side of the engine.
 - Check oil level as mentioned below:
 - a) remove and wipe dipstick
 - b) reinsert dipstick in the pipe
 - c) withdraw dipstick, check oil level.
- Pour lubricating oil through dipstick hole on the top of reverse- and reduction gear and check oil level as described in pos 1.
- Flexible sterntube: Lubricate the stuffing box with sterntube oil (outboard).
 Unscrew the filler plug and pour in oil until the bearing is full.
 Important: The stuffing box shall under no circumstances be force-lubricated.

These instructions are only valid for propeller equipment supplied by BUKH. If other equipment is mounted, we refer to the instructions given for this.

- 4. We always recommend checking of oil level before start.
- 5. Fill the fuel tank.
- Bleed the fuel system in the following way:
 - a) Loosen the slotted screw B on the fuel filter and pump with the handle A on the fuel lift pump until the fuel is free from air bubbles and runs out at the slotted screw.
 - b) Tighten the slotted screw B and continue pumping with the handle A until fuel, free from bubbles, runs through the transperent hose from fuel pump to tank
 - You must lock the pumping handle in the upper position when you have finished pumping.
 - c) Loosen the fuel pressure pipes at their connection on the fuel valves and turn the engine by the starter motor until fuel, free from bubbles, runs out from the fuel pressure pipes. Finally tighten the pipes and the engine fuel system is ready for use.

Normally it will not be necessary to bleed the fuel system before starting but after changing the fuel filter element or carrying out any work on the fuel system it should be bled in the following way: Loosen the bleed screw and operate the hand priming lever on the fuel lift pump until air-free fuel discharges from screw. Tighten bleed screw. Loosen high pressure pipe unions to injectors and turn engine until fuel discharges from pipes. Reconnect pipes to injectors. The engine will start in the normal way.

AFTER THE ENGINE HAS BEEN TAKEN INTO USE

Before start

- The oil level of the engine should be checked every 14 days or every 25 hours of running as described in "Preparation before first start". It is not necessary to refill oil if the level is between the two marks on the dipstick.
- 2. The oil level of the reduction gear should be checked every 14 days or every 25 hours of running as described in "Preparation before first start".
- 3. The sterntube stuffing box should be lubricated every 14 days or every 25 hours of running.
- 4. Check the quantity of fuel in the tank.

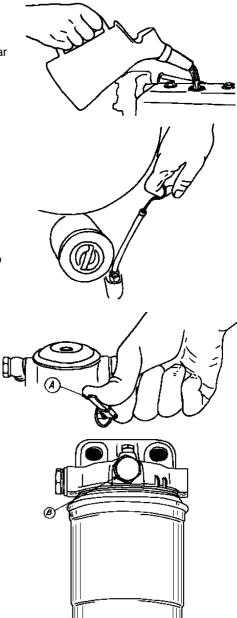
Electric start with remote control and instrument panel

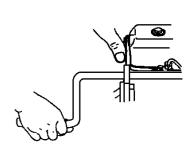
- 1. Switch on the main switch.
- 2. Put the marine gear in neutral position by means of the control handle.
- 3. The engine is started by pushing the key and turning it to the right. The starter should not work for more than 10-15 secs. continuously.

Hand start (optional)

- 1. Put the gear lever in neutral position.
- 2. Turn decompression lever on valve cover anti-clockwise as far as possible.
- Engage starting handle and crank engine as quickly as possible. Release decompression lever quickly by turning lever clockwise while cranking and engine will start.
- 4. By hand start in cold weather you may achieve an easier start after having cranked the engine with activated decompression lever before the starting procedure.

Never accelerate a cold engine. Let it get warm first.





After Start

- 1. When the engine has started, the RPM should be 900-1000 RPM when idling.
- 2. Check the oil pressure. Normally this should be 2-4.5 bar. With cold engine the RPM should be kept down so that the oil pressure does not exceed 4.5 bar. When idling at warm engine the oil pressure must not be below 1 bar.
- 3. Immediately after start the oil pressure warning lamp should go out. During normal operation the lamp should stay off.
- Make sure that the charging control lamp goes out after the engine has started.
- Check the cooling water temperature frequently. The temperature should be in the area of 70 95°C when engine is warm.

Manoeuvering

- With the control lever in central position the engine is idling, and the marine gear is in neutral (pos. 0). When the lever is moved forward in range 1, the marine gear is engaged to "Ahead" first, and then in range 2 the engine R.P.M. is increased. When the lever is moved from the central position to range 3, the marine gear is engaged to "Astern" first, and then in range 4 the engine R.P.M. is increased.
- 2. Only engage "Ahead" or "Astern" when the engine is idling.
- 3. To accelerate engine without engaging gear, operate gear release button 5 and move control handle in either direction.
- 4. Increase the load gradually from idling in the course of the first 15-20 minutes shortly after the start of the engine.

Stopping the engine

- 1. Reduce the load gradually in the course of 15-20 minutes before stop.
- 2. Reduce the engine to idling and put the gear in neutral position.
- Turn the ignition key left to stop position, pushing it slightly inwards. The key must not be left in this position after the engine has stopped due to the large current consumption of the stop solonoid. In this position the acoustic alarm will function, when the engine has stopped.
- Turn off the battery main switch.

Running in

To secure long life and maximum power it is recommended to run the engine for the first 25 hours at not more than 80 pct. of the maximum output (about 3200 r.p.m.)

You should avoid slow hauling as for instance towage. After the first 25 hours it is recommended to change engine and gear oil and to tighten up the cylinder head and to check or to possibly adjust the tension of the V-belt. Besides, it is recommended to let an authorized service dealer go over engine and installation.

MAINTENANCE

Belt for alternator

To be adjusted every 150 hours by turning the alternator round the centres of suspension. Tensioning should be so as to allow 8 - 10 mm deflection of the belt under firm thumb pressure.

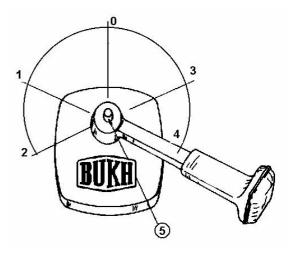
Air inlet filter

This is a wire gauze filter to be rinsed in petrol and cleaned by a blast of compressed air after 300 hours' operating.

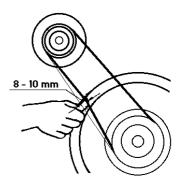
A fuel filter is fitted between the fuel lift pump and the H.P. fuel pump. The filter is a disposable one which cannot be cleaned. It should be changed every 300 operating hours or if water contamination is suspected.

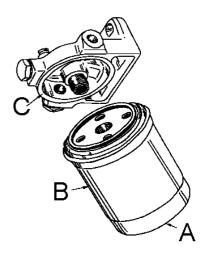
Change the filter as follows:

- 1. Drain off the fuel from the filter by slackening drain screw A in the bottom of the filter casing B.
- Remove by hand or by means of a pair of tongs the filter casing and discard it.
- 3. Clean the sealing surface of the filter holder C if necessary.
- 4. Fill the new filter casing with clean fuel through the holes at the top of same.
- Screw on the filter casing and tighten it by hand about half a turn after the gasket fits tightly.
- 6. After changing the filter, bleed the fuel system as stated under "Preparation for first start"



- 0. Idling in neutral position
- 1. Idling, gear in "Ahead" position
- 2. Gear "Ahead" position, increasing RPM.
 3. Idling, gear in "Astern" position
- 4. Gear in "Astern" position, increasing RPM.
- 5. Gear release button





Fuel lift pump

The fuel lift pump is a cam shaft driven sealed type diaphragm pump, which cannot be dismantled for repair or cleaning. It is recommended to install a water/dirt accumulating filter in the suction line to the pump.

After repairs the fuel system must be bled as described under "Preparation for the first start" if necessary.

Lubricating Oil System

The engine is pressure lubricated and the oil system has a built-in relief valve for controlling the oil pressure. A lubricating oil cooler is also fitted.

The oil level is checked as mentioned before.

Change of Oil

Lubricating oil should be changed for the first time after 25 hours of running, later for every 150 hours or at least once a year. It is recommended to change the oil when engine is warm, and the procedure is as follows:

- 1. Turn the left cock below oil bilge pump 90°.
- 2. Pump up the oil from the sump by means of the bilge pump.
- 3. When the sump is empty pour fresh oil.
- 4. Check oil level on dipstick.

Recommended Lubricating Oil

Modern diesel engines demand heavy-duty oils with additives securing best operation conditions and longest life time of the engine under various conditions.

Therefore use a first class HD-oil from a recognized oil company.

Oil specifications as mentioned in "LUBRICATION OIL CHART".

When operating under difficult conditions, i.e. frequent cold starting, short operation periods, greatly varying loads, use quality "Service CD" and also use quality "Service CD" in case the sulphur content of fuel is higher than 1 %.



Lubricating oil filter cannot be cleaned, but should be changed every 150 hours or once a year. To change the filter proceed as follows:

- 1. Unscrew filter A and discard it.
- Clean the sealing surface of the engine B, and remove old gasket C if any from old filter
- 3. Mount new filter at once under clean conditions.
- 4. Screw on filter until gasket fits tightly, tighten a further half turn.
- 5. Fill with oil until normal level is reached.
- 6. Start the engine and check that the filter is tight.

Cooling water system

Normally the engine is direct seawater-cooled, however, alternatively it can be delivered with freshwater-cooling, or it may be fitted with this later on. Freshwater-cooling is particularly used in boats running more than 500 hours a year.

Seawater cooling

From external strainer the cooling water is drawn through the lubricating oil cooler to the pump from where the water is fed through the cooling jackets up to the cylinder head and from there, via the watercooled exhaust manifold and thermostat overboard, through the exhaust pipe. A thermostat is fitted in the watercooled exhaust manifold. This ensures a constant cooling-water temperature between 50-75°C

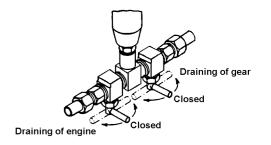
Exchange of zinc anode

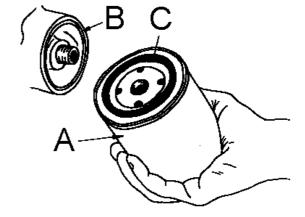
In order to protect against corrosion in the engine cooling-water system, there is one zinc anode fitted on the starboard side of the crankcase under the water-cooled exhaust manifold. The zinc anode must be checked 2-3 times during the season, dependent on the waters you are sailing in. If the zinc anode is corroded away it must be replaced.

Exchange of impeller in cooling-water pump

The cooling-water pump is a rotary pump with a neoprene impeller. The impeller cannot stand up to dry running for more than 20 sec., and this is why you must make sure before starting the engine that the sea-cock is open. When building the boat or during winter storage of the engine, you must not put water pressure to the seawater in-take, as this may fill the engine cylinders with water. Due to varying temperatures and the one-sided deformation during the winter storage, the impeller should be taken out and kept separately during this period. Change the impeller by slackening the six screws in the cover of the pump, remove the cover and withdraw the impeller which is fitted on a multi spline shaft. Too high cooling temperature (defective pump impeller) or defects on thermostat will cause the blue lamp in the control panel to light up and the acoustic alarm to function. If the thermostat is removed, the by-pass for cooling water has to be closed.







Freshwater cooling

When using freshwater cooling it will be possible to reach a higher operating temperature of 70-95°C which will prolong the life of the engine. This cooling system is recommended for engines operating for more than 500 hours a year.

A pump circulates the freshwater in a closed system.

This circulation pump is fitted on the back end of the engine. The fresh water circulates through the cooling jackets of the engine and through the heat exchanger fitted on the water-cooled exhaust manifold. The freshwater is cooled in the heat exchanger by seawater which is pumped through by a big impeller pump like the one used for direct seawater-cooling.

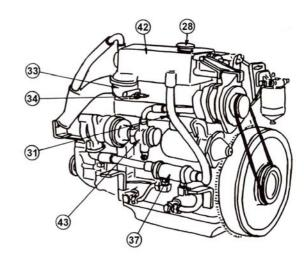
The seawater leaves the heat exchanger via the exhaust system as in the case of seawater cooling.

Frost precautions

To avoid damaging the engine, drain the cooling water during frosty periods.

To protect the engine against damage caused by frost, proceed as follows:

- 1. Turn off the cock on the cooling water inlet skin fitting.
- Drain the cooling water off the engine by removing the plug above the lubricating oil filter on starboard side and under the exhaust manifold, respectively.
- 3. Clean up the drain holes with a nail, a steel wire or the like, so that any remaining water may drain out.
- 4. Start the engine and let it run for 30 seconds to remove all the water from engine and exhaust manifold. Running for that short time will cause no damage to the impeller of the pump.



- 28. Cooling water filling plug
- 31. Zinc anode
- 33. Thermostat housing
- 34. Temperature transmitter
- 37. Lubricating oil cooler
- 42. Heat exchanger
- 43. Cooling water pump

On engines fitted with heat exchanger cooling it is recommended to use a mixture of min. 30% antifreeze liquid and 70% water and max. 50% antifreeze and 50% water as protection against corrosion and to secure the cooling water freezing temperature to min. minus 15° Celsius or lower if required from climate conditions.

However <u>please also note when doing service on the boat</u> that the mix of water and antifreeze can get aggressive and start corrosion. If corrosion is found in the cooling system it can be caused by one of two conditions:

- 1. The anti corrosion additives in the anti freezing liquid are exhausted and have evaporated.
- 2. Oxidation due to incoming air causing an acid which is lowering the PH value.

Therefore and also to keep the anti freezing properties it is recommended to <u>change the cooling water and antifreeze every 3 years min.</u> Please also note the details provided by your supplier of antifreeze liquid normally stated on the can. Heat exchanger freshwater capacity for DV36 is approx. 7.0 litres.

Drain the raw water from the heat exchanger cooled engines by taking off the seawater pump cover.

Electrical System

The engine is equipped with a 12 volt electrical system consisting of a starter motor and an alternator, the max. charging current of which is 50 Amp.

Electrical wiring diagram for the engine with control and instrument panels is shown later in this instruction. The level of the electrolyte in the battery should be checked every 14 days or every 25 operating hours. The level should be 5-6 mm above the plates, if this is not the case top up as required with destilled or demineralized water. The battery must never be isolated from the alternator, when the engine is running.

Warning! It is not allowed to connect additional equipment to the wiring system on the engine. Possible additional equipment has to be connected directly to the terminals of the battery.

NOTE!

The starter must not be operated for more than 10 sec. If further operation is necessary, a pause of at least half a minute before starting attempt is repeated.

Marine Gear

The engine is equipped with a reverse-reduction gear. The standard reduction is 2.13:1 for AHEAD and 1.95:1 for REVERSE (but also available as 2.63:1 for special purposes). The marine gear will need no other attendance than regular change of oil. This to be carried out after 25 hours of operation, and then every 250 hours or once a year.

Oil quality: "Automatic Transmission Fluid" (ATF).

The oil change is carried out by means of the lubricating

oil bilge pump fitted on the engine.

The oil should be warm when draining.

Refill new oil to the quantity of 0.5 liters through the dipstick hole.

Check oil level on the dipstick.

Don't forget to close the cock before starting up.



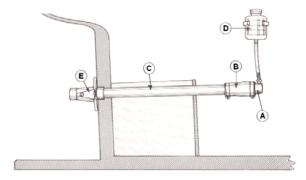
Propeller equipment (As supplied by BUKH – for other types consult individual manufacturer's instructions)

Flexible stern tube: Every three years replace the three seal rings in the stuffing box "A" and the rubber hose "B" connecting stuffing boxand intermediate tube "C". Fill the flexible stuffing box "A" with Out-board gear oil through the filler hole in this or via the automatic stern tube lubrication "D" supplied as extra equipment to the stern tube arrangement.

Normally the consumption of Out-board gear oil is not considerable, and therefore, a sudden increase indicates defective sealing rings.

The container "D" should be mounted about 0.25 m above the water line.

Example of stern tube arrangement



- A. Stuffing box with seal rings
- B. Flexible tube between stuffing box and stern tube
- C. Stern tube
- D. Filler tank for automatic stern tube lubrication
- E. Rear stern tube bearing (water lubricated rubber bearing)

Sail drive

As an alternative to the marine gear, the engine can be equipped with a sail drive. The sail drive has the same function as the reverse-reduction gear.

The reduction is 2.25:1 for AHEAD and for REVERSE.

The sail drive will need no other attention than regular change of oil. Change of oil should be carried out after the first 25 hours of operation, then every 150 hours or once a year.

Carry out the oil change when the boat is on land by loosening the screw "D" in the bottom of the drive, enabling the oil to run out.

Refill the fresh oil to a quantity of 3.3 ltr. through the filter hole "B" at the top of the drive corresponding to the upper mark on the dipstick "A".

Use the same quality of oil as indicated iunder "Technical Data" for the marine gear.

A replaceable zinc anode "C" is fitted on the sail drive. Check this anode once a year, replace it in case of considerable corrosion.

Only use a propeller which is insulated from the shaft and the leg!

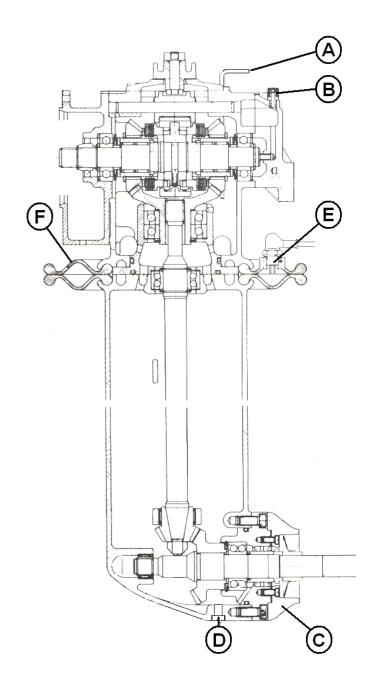
Check that there is good electrical connection between the zinc anode and the bearing hub through the two mounting screws.

The sail drive is equipped with a double diaphragm "F" preventing penetration of seawater. In the double diaphragm a sensor "E" is fitted which releases an acoustic alarm if water penetrates between the two diaphragms. It is important for the sake of safety that this alarm is always serviceable. It should be checked twice a year by short-circuiting the connections 1 and 2 on the plastic box next to the multiple plugs.

When short-circuiting here by means of a piece of wire or a screw-driver, the buzzer should give alarm.

The aluminium housing of the sail drive has been specially treated on the outside. Damage to surface treatment should be treated as soon as possible with special BUKH paint. The sail drive should be coated with the same paint as the rest of bottom of the boat.

This paint must not contain copper.



009W0227-R01 - 9 -

Galvanic corrosion

To avoid corrosion of the propeller due to galvanic action it is advisable to fit a sacrificial zinc anode on the outside of the hull. To obtain a high degree of protection, electrical contact between sacrificial zinc (anode) and propeller (cathode) has to be established.

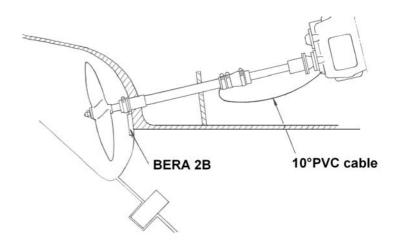
This is obtained by fitting the sacrifial zinc and connecting electrically, as shown on the sketch.

For the DV48 a sacrificial zinc of BERA 2B type is recommended.

The sacrificial zinc must not be painted or be otherwise insulated, as this will prevent the zinc from corroding.

The sacrificial zinc must be checked everytime the boat is ashore, or at least twice a year.

If the corrosion turns out to be very heavy, bigger anodes, e.g. 2 pcs. BERA 2B or 1 pc. BERA 1, should be fitted. If there is no corrosion, check the electrical connections. A good way of fitting the sacrificial zinc is to fold down one of its flaps and to clamp it to thestern bearing by means of a rustproof clip as shown on the sketch.



Starting instructions for BUKH Diesel Engine type DV48ME

Electric start:

- 1. Switch on the main switch.
- 2. Put the gear in neutral position
- 3. Put the switch into "RUN" position
- 4. Push the "START" button until the engine starts

Hand Start:

- 1. Put gear into neutral position.
- 2. Put handle into crank claw.
- 3. Lift decompression lever (1).

Only for Cold Start (below 0°C).

Start pilot: Pos 1 - 2 - 3

Pull and push the pump (2) 2-3 times.

4. Turn the starting handle counter-clockwise as quickly as possible, release the decompression lever but keep on turning until the engine starts.

Stopping the engine:

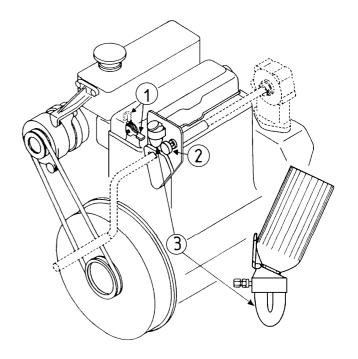
Push the "STOP" button until the engine stops.

After engine stand still:

Put the switch into "OFF" position.

Filling the pressure tank (3):

- 1. Open the cover.
- Put the gas cylinder on top of the valve and fill up the tank to max. marking.



009W0227-R01 - 10 -

WINTER STORAGE OF THE ENGINE

1. Carry out the following whilst the boat is still in the water:

- 1. Run the engine until normal workingtemperature is reached.
- 2. Drain off engine and gear oil with the oil bilge pump.
- 3. Fill the engine and gearbox with preservative lubricating oil of a recognized make up to the upper mark on the dipstick.
- 4. Fill the fuel tank with fuel preservative oil in the rate of mixture prescribed by the oil manufacturer.
- 5. Start the engine and let it run for about 10 minutes to be sure that the fuel mixed with preservative oil has been flushed through the fuel system of the engine.
- 6. Fill the fuel tank completely with fuel. Pay no special attention to the preservative oil previously added to the fuel as this is consumed normally and properly when service is resumed in spring.

2. On land the following procedure has to be carried out:

- 1. Remove the engine cooling water drain plugs, drain off the sea water from the engine and refit plugs.
- 2. For direct sea water cooled engines: Remove the suction hose from the cooling water pump at the bottom cock and putthe hose into a bucket with freshwater containing preservative oil in the rate of mixture prescribed by the oil manufacturer.
- 3. The outlet hose for the cooling water which goes into the exhaust elbow may be removed and returned to the bucket via a length of hose so that the freshwater is able to circulate. Start the engine and the freshwater containing preservative oil will be flushed through the engine.
- 4. Stop the engine after 5 10 minutes and drain off the water. Ensure that after removing the drain plug (1 plug is placed in the block, see fig. 4, pos. 24; and 1 plug in the exhaust manifold) all the water is drained off. This is done by cleaning the drain holes with a nail, a steel wire or the like, so that any remaining water may drain out. Remove the impeller from the cooling water pump, which will allow water in pump and pipes to be drained off. Keep the impeller separately in a dry place during the winter.
- 4A. For freshwater-cooled engines: Drain the freshwater from the engine by removing the plugs as indicated for seawater cooled engines. It is not necessary to flush this system with freshwater containing preservative oil. If the engine is to be used in period of frost, it must be protected against frost burst with a mixture of anti-freeze solution in the freshwater system irrespective of the protection to the freshwater system against the risk of frost by removing the cover of the impeller pump and turning the engine manually or with the starter motor.
- 5. Remove the battery and store it separately during the winther in a dry and frost-free place. Fill up and charge the battery before storing.
- 6. Remove the air filter and turn the engine manually until each inlet valve opens alternately, during which about 1/2 cup of preservative oil is injected into each piston head. Turn the engine backwards and forwards manually in order to spread the preservative oil.
- 7. Insert a clean, oil moistened rag (not cotton waste) into the inlet manifold.
- 8. Insert another clean, oil moisted rag into the exhaustelbow aperture.
- 9. Treat electrical connections with grease free from acid. Fill the multiple plugs with grease from the wire side.

The engine is now preserved for winther storage and can be futher protected by covering of polythen sheeting, under which a bucket of silicagel should be placed.

3. Preparation of engine before launching.

- 1. Remove the oil moisted rags from the inlet manifold and the aperture of the exhaust elbow.
- 2. Fit the cooling water pump impeller.
- 3. Fit cooling water drain plugs.
- 4. Drain the preservative lubricating oil from both engine and gearbox and fill up with fresh oil to the upper mark of the dipstick.
- 5. Change the lubricating oil filter.
- 6. Make sure before starting up that the oil on the piston heads is drained off. This is checked by turning the engine manually without operating the decompression lever.
- 7. Examine the stern tube stuffing box and fill up with stern tube oil.
- 8. Fit the battery after re-charging.
- 9. Lubricate all moveable parts with oil.
- 10. Check the anode.
- 11. Check that there is electrical contact at the sterntube at the internal connection to the gearbox.

009W0227-R01 - 11 -

TECHNICAL MAIN DATA	DV48ME
WORKING PRINCIPLE	4-STROKE TURBOCHARGED
NUMBER OF CYLINDERS	
CYLINDER BORE/STROKE	85 mm / 85 mm
CYLINDER VOLUME	1.447 Litres
COMPRESSION RATIO	
COMPRESSION PRESSURE	
OUTPUT, CONTINOUS RATINGat 2400 rpm	
ACCORDING TO ISO 3046 at 3000 rpm	
OUTPUT, INTERMITENT RATING BHP at 4000 rpm	
MAX. TORQUE Kp*mat 1800 rpmat 1800 rpm	10.2 Kpm – 100 Nm
MAX. AIR CONSUMPTION	
ENGINE ROTATING, LOOKING AT FLYWHEEL	COUNTER-CLOCKWISE
IDLING SPEED	
MAX INCLINATION, FORE AND AFT	
HEEL, MAX. CONTINOUS	
NET WEIGHT INCL. ZF MARINEGEARLOCATION OF ENGINE SERIAL NUMBER	
EXHAUST TEMP. MAX / NORMAL	
MAX. BACK PRESSURE IN EXHAUST PIPE	
	1.5-1.5 11100
VALVE TIMING AND INJECTION POINT	
FLYWHEEL DIAMETER	
INLET VALVE OPENSBEFORE TDC	
INLET VALVE CLOSESAFTER BDC	
EXHAUST VALVE OPENSBEFORE BDC EXHAUST VALVE CLOSESAFTER TDC	64° (arc measure: 207 mm)
INJECTION STARTSBEFORE TDC	
VALVE CLEARANCES (COLD ENGINE) INLET/EXHAUST	
,	
FUEL SYSTEM	
INJECTOR OPENING PRESSURE	
INJECTION TIMING	
FUEL LIFT PUMP	
STATIC PRESSURE OF FUEL LIFT PUMP	
FUEL QUALITY GAS OIL	
TOLE GOALITT GAO OIL	BO 2003 OLAGO A
LUBRICATING SYSTEM	
TYPE OF LUBRICATING OIL PUMP	
LUBRICATING OIL PRESSURE: WARM ENGINE / MINIMUM	
LUBRICATING OIL QUALITY	
LUBRICATING OIL VISCOSITYBELOW +5°CBETWEEN +5°C and +25°C	SAE 10 or SAE 10W-30
ABOVE +25°C	SAE 30 or SAE 15W-40
LUBRICATING OIL CONTENT INCL. FILTER	
LUBRICATING OIL FILTER	
BAYSAN M60 MARINEGEAR	
LUBRICATING OIL QUALITY	
LUBRICATING OIL TEMPERATURELUBRICATING OIL CONTENT	
STERN TUBE (FLEXIBLE) LUBRICANT	
,	OUTBOAND GEAN GIE
COOLING WATER SYSTEM (Direct cooling)	_
COOLING WATER TEMPERATURE	
TYPE OF CIRCULATING PUMP / CAPACITY AT 3600 rpm	CENTRIFUGAL / 24-30 Litres/min
COOLING WATER SYSTEM (Indirect cooling)	
COOLING WATER TEMPERATURE	70 – 95°C
TYPE OF SEAWATER PUMP / CAPACITY AT 3600 rpm	
TYPE OF FRESHWATER PUMP / CAPACITY AT 3600 rpm	
COOLING WATER CONTENT	
ELECTRICAL SYSTEM	
BATTERY VOLTAGE / CAPACITY	12 VOLT / 88 Ab
STARTER TYPE / OUTPUT	
ALTERNATOR TYPE/OUTPUT	
ENGINE STOP	
RELAY	
TORQUES	
CYLINDER HEAD BOLTS/BEARING TOP SECTION	
CONNECTING ROD BOLTS	
FLYWHEEL/COUNTERWEIGHTS	` '
FLEX. COUPLING	` ' '
ASSEMBLY OF FUEL VALVEBRACKET FOR ENGINE SUPPORTS	

009W0227-R01 - 12 -

RECOMMENDED MAINTENANCE AND A CHECK LIST FOR BUKH ENGINES

1	Tightness of connections through hull-	CHECK	RECTIFY IF NEEDED	W E E K L	MOZHILY	Y E A R L Y	EVERY 5 YEARS
1.	Tightness of connections through hull:	bull seems attent	-h		Y		
1.1	stern tube	hull connection	change sealing			Х	
2.	Check of lubricating oil:						
	engine	change oil	-			Χ	X
	engine	check oil level	-	Х			
	gearbox	change oil	-			Х	
	gearbox	check oil level	-	Х			
2.3	lubricating oil filter	change	-			Х	
3.	Check of cooling watersystem:						
3.1	system	system to be full	fill up	X			
3.2	anti freeze liquid	check for minus 25°C.	refill anti freeze liquid			Χ	
3.3	cooling water connections tightness	for leaks	renew if leaking		X		
3.4	condition of rubber hoses	cracks and leaks	renew				Х
3.5	V-belt for cooling water pump	adjust or renew	-		X		
3.6	thermostat	renew after 5 years	-				Х
4.	Check of fuel system:						
4.1	supply line	clean water/fuel separa-tor and check line bends	repair if damaged or renew				Х
4.2	fuel tank	drain for water	-			Х	
4.3	fuel filter	change	-			X	
4.4	return line	check for bends & damages	repair if damaged or				Х
			renew				
5.	Check of remote control cables:						
5.1	cables	check easy operation and	adjust cables				Х
5.1	Cabics	stroke sufficient	adjust cabics				_ ^
_	Charle of manufacture about amounts	Stroke Sumolent					
6.	Check of propeller shaft arrangement:	shook alaaranaa far baaring	ranau inaart				v
0.1	rear stern tube bearing	check clearance for bearing insert	renew insert				Х
6.2	sufficient water flow to rear stern tube bearing	check that water holes in bearing housing are not blocked	clean holes				Х
6.3	alignment of gear flange and prop.shaft flange	alignment to be within 0.05- 0.01mm	realign the engine				х
6.4	stuffing box seals	tightness	renew all three seals				Х
6.5	condition of rubber tube for stuffing box	cracks	renew				Х
6.6	Out-Board gearoil.	oillevel	refill		Χ		
6.7	propeller	check size and condition	renew if damaged				Х
7.	Starting of the engine:						
7.1	start with electrical start	engine start within 2 minutes	if malfunctions -the	Х			
	Statt Will Global Statt	origino otali maini 2 minatoo	engine must be ser- viced by a mechanic				
7.2	start with handstart	same	same		Х		
8.	Engine maintenance						
8.1	valve clearance	clearance	adjust			Х	
8.2	electric starter	rust protection of starter drive	spray rust protection			X	
J.2	S.SSIIIO GIGITOI	protection of starter unive	spray			^	
9.	Punning with anging - shock						
9. 9.1	Running with engine - check: Idling speed to be 800-1000 RPM	800-1000 RPM	adjust RPM	Х			
9.1	Full speed unload / min. 3700 RPM	min. 3700 RPM	adjust RPM	X			
9.2	Full speed loaded with propeller	3300-3600 RPM	adjust RPM	^		Х	
9.4	Cooling water temp. to be max. 75 degr. Celcius	max. 75°C	change termostat		Х	^	
9.5	Audible and visual alarms	check function	change senders, lamps or switch		^	Χ	
9.6	Lubricating oil pressure	min. 1.5 kg/cm² at idling	adjust oil relief valve				Х
9.7	Gearbox change from FW to Neutral to	check cables	adjust	Х			_^_
ASTE		STOCK GUDIOG	aajuot	^			
10.	Air supply:						
10.1	air inlet filter	renew	-				Х
							^
11.	Bateries:	obook rofill	ronow	v	v	v	v
11.1 11.2	level of liquid	check, refill	renew	Х	X	Х	Х
11.2	voltage conditon	charge	renew		^		l

009W0227-R01 - 13 -

IRREGULAR OPERATION - CAUSES AND REMEDIES

1. Engine does not start

SYMPTOM	CAUSE	REMEDY
Insufficient or very little compression	Inlet and/or exhaust valves leaking	Grind or replace the valves, mill the seats
	Inlet and/or exhaust valves sticking	Grease valve stems with 2/3 gas oil and 1/3 lub. Oil. If necessary clean the valves.
		Adjust to 0.25 mm inlet and 0.3 mm exhaust
	Insufficient rocker arm clearance	when engine is cold (turn left)
	Piston rings stuck in grooves or are worn	Replace piston rings
	Valve springs broken or are weak	Replace springs
Insufficient or no pressure from fuel pump	Air in fuel system or nozzles sticking	Bleed or renew nozzles
Thermo start out of order	No fuel (valve leaking)	Fill up (renew thermo-start)
		Check and/or replace switch and connections.
	Electric supply out of order	Chech fuse
Engine does not reach normal revs	Unloaded battery or defective	Battery to be charged or renewed
Starter motor turns engine too slowly	Loose or corroded connections	Tighten or clean connections

2. The engine starts, but stops soon after

The engine starts, but stops soon after	Empty fuel tank	Refill and bleed
	Air in fuel system	Bleed
	Nozzle sticking	Replace nozzle
	Fuel filter choked	Replace filter element. Clean the tank

3. The engine does not reach maximum output

Difficult to start	None or insufficient compression	See "engine does not start"
The engine revs. Is reduced considerably	Fuel supply choked up.	
when loaded	Air/water in fuel system	Check fuel system thoroughly
	Governor incorrectly adjusted or something	Adjust the governor. Check governor system
	in the system works sluggishly	and correct the error
Hot engine(smell of heat)	Insufficient cooling water supply	Stop engine. Check cooling water pump
	Damaged cylinder liner or bearings	Check bearings, piston and cylinder, if
		necessary replace them

4. The engine knocks

5. The engine smokes

Black smoke	Air inlet filter choked	Clean filter
	Insufficient compression	See "engine does not start"
Blue smoke	The lube oil passes piston and oil rings an penetrates into combustion chamber, or vacuum valve defective	Replace oil rings and possibly the piston rings. Clean vacuum valve
Grey smoke	Thermostart valve is leaking	Replace

6. Excessive consumption of lubricating oil

Blue smoke	Oil- and piston rings are worn	Replace oil- and piston rings, if required
	Piston and cylinder liner highly worn	Replace
	Defective vacuum valve	Replace
Lub. oil leaks out of crankshaft bearings	Worn oil seal ring	Replace

7. The engine gets too warm or too cold

Cooling water temperature too high	Unsufficient cooling water supply caused	Investigate pump rotor for broken wings or lost
(smell of heat)	by:defective water pump, choked strainer or	driver screw. Clean strainer. Clean or replace
	a defective thermostat	thermostat
Cooling water temperature too low	Defective thermostat	Clean or replace thermostat

8. Insufficient or no lubrication oil pressure

Oil warning lamp lights up. Oil pressure gauge indicates abnormally low oil pressure	Insufficient lube oil in the engine	Check and refill
	Leakage in lube oil system	Tighten and refill
	Relief valve sticking or spring too weak	Clean bore and valve, stretch or replace the
		spring

009W0227-R01 - 14 -

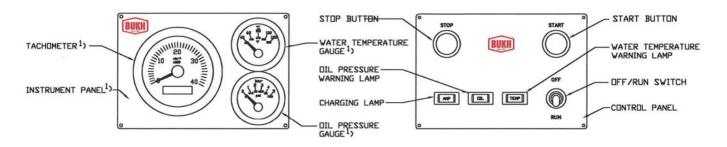
LUBRICATING OIL CHART

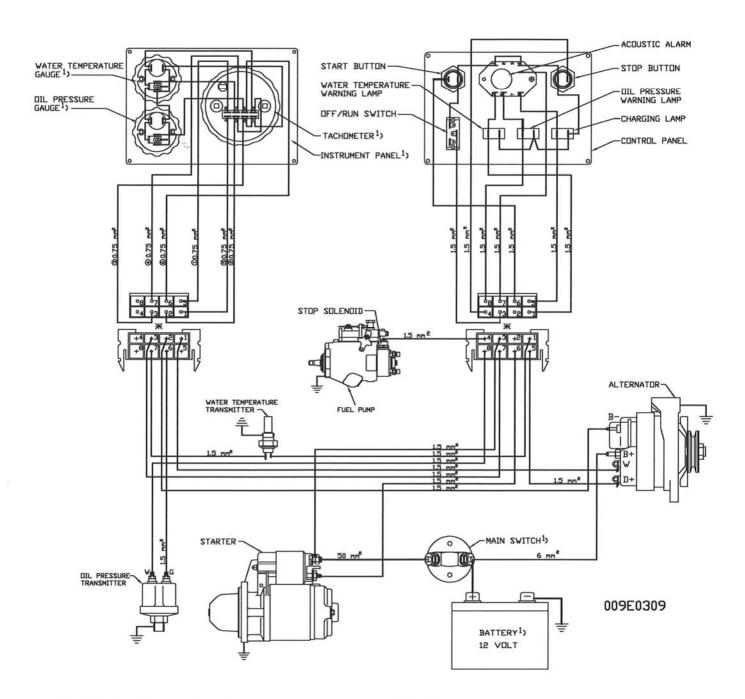
	LUBRICATING		engi	ricatir ne: o ranç		for	Aux	
OIL COMPANY	OIL TYPE	HD OIL GRADE & QUALITY	Below – 15°C	Below 5°C	5°C – 25°C	Above 25°C	M60 gear box (ATF)	Stern tube (flexible)
BP OIL	VISCO 5000	SAE 5W-40 API SJ/CF	X					
BP OIL	Vanellus C4 Global	SAE 15W-40 API CF-4/CF/SG	 ^	Х	Х	Х		
BP OIL	Vanellus C3 Extra	API CF4/CE/SF		X	X	X		
BP OIL	Outboard Gear Oil Universal	API CF4/CE/SF		^	^	^		Х
BP OIL	Energol GR-XP 150	DIN 51 517 del. 3						X
BP OIL	Energol GR-XP 220	DIN 51 517 del. 3						X
CALTEX	Havoline Fully Synthetic	SAE 5W-40 API SJ/CE	Х					 ^
CALTEX	Delo 350 Multigrade	SAE 15W-40 API CF4/CJ		Х	Х	Х		
CALTEX	Outboard Gear Oil EP	SAE 90				<u> </u>		Х
CASTROL OIL	CASTROL Syntruck	SAE 5W-40 API CF	Х					
CASTROL OIL	CASTROL RX Super Plus	SAE 15W-40 API CH-4		Х	Х	Х		
CASTROL OIL	CASTROL Marine Gear Oil	SAE 90						Х
CHEVRON	DELO 400 Synthetic	SAE 10W-30 API CD/SG + SF	Х					
CHEVRON	RPM HEAVY DUTY	SAE 15W-40 API CD - II		Χ	Х	Х		
CHEVRON	GEAR COMPOUND EP 220	ISO VG 220						Х
ELF	Elf Synthése 5W/40	SAE 5W-40 CD or CC	Х					
ELF	Performance 3D 15W-40	SAE 15W-40 CD or CC				Х		
ELF	Performance 3D 10W-30	SAE 10W-30 CD or CC		Χ	Х			
ELF	Outboard Gear Oil	SAE 85W-90						Х
EXXON / ESSO	EXXMAR CM	SAE 15W-40	Х	X	Χ	Х		
EXXON / ESSO	ESSOLUBE XT301	SAE 15W-40 API CG-4	Х	X	Χ	X		
EXXON / ESSO	ESSOLUBE XT301	SAE 15W-40 API CG-4 FZG11						
EXXON / ESSO	SPARTAN EP220	ISO VG 220						X
EXXON / ESSO	GEAROIL GX	SAE 80W-90						X
MOBIL OIL	MOBIL 1 0W-40	SAE 0W-40 API SJ/CF/EC	Х	X	Χ	Х		
MOBIL OIL	MOBIL Delvac 1 SHC	SAE 5W-40 API CE/CD	Х	Χ	Χ	Χ		
MOBIL OIL	MOBILGARD 1 SHC	API CD/CF/CF2	X	Х	Х	X		
MOBIL OIL	MOBILGARD HSD	15W-40 API CG-4/CF-4/CF/SH		Х	Χ	Х		
MOBIL OIL	MOBIL Stern Tube Lubricant	Outboard Gear Oil SAE 80-90						X
NIPPON OIL COMPANY	HIDIESEL S-3 SAVE	SAE 15W-40 CD	X	X	X	X		
NIPPON OIL COMPANY	HIDIESEL S-3 SAVE	SAE 10W-30 CD		Х	Х	Х		· ·
NIPPON OIL COMPANY	GEAR LUBE EHD	SAE 90						X
SHELL OIL	Helix Ultra	SAE 5W-40 SAE 10W-30	X	Х				
SHELL OIL SHELL OIL	Rimula X	SAE 15W-40		^	v	v		
SHELL OIL	Rimula X	SAE 15VV-40 SAE 90			X	X		Х
SHELL OIL	Nautilus Marine Gear Oil	SAE 90 SAE 80W-90						X
STATOIL	Spirax GX LazerWay 5W-40	SAE 5W-40 API SL/CF	X					
STATOIL	PowerWay 15W-40	SAE 15W-40 API SL/CF		Х	Х	Х		\vdash
STATOIL	LoadWay EP 220	ISO VG 220		^	^	^		Х
STATOIL	GearWay G5	SAE 80W-90						X
TEXACO	Havoline Formula 3 Synthetic	SAE 5W-40 API SJ/CF	Х					_
TEXACO	URSA Super LA	SAE 15W-40 API CG-4	 ^	Х	Х	Х		-
TEXACO	GEARTEX EP-C	SAE 15W-40 API CG-4 SAE 80W-90 API GL-5		^	^	_^		Х
TEXACO	MEROPA 220	ISO VG 220						X
ILAAGO	Dexron II or III	100 10 220				!	Х	$\vdash \Delta$

DIRECTIONS FOR LUBRICATION

Designation	Application Point	Capacity Incl. Filter
Engine:DV36/48	Change first time after 25 h and every 150 h or once a year	4.9 Litres
Baysan M60 Marine Gear	Change first time after 25 h and every 250 h or once a year	0.5 Litres
Oil Filter	Change every 150 h or once a year	
Stern Tube (flexible)	Change every 3 years	

009W0227-R01 - 15 -





* EXTENSION CABLE CAN BE PLACED HERE

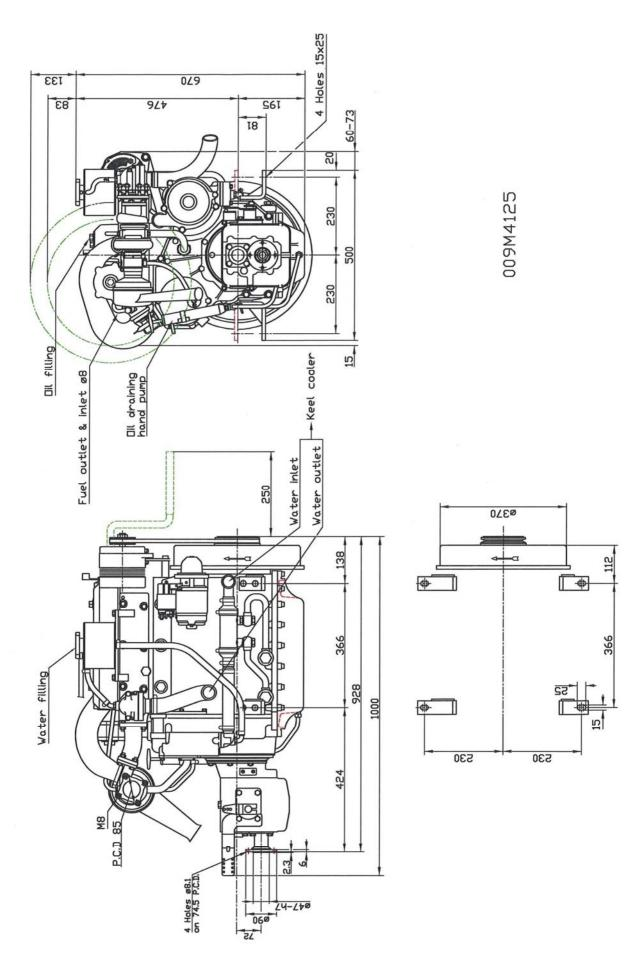
1) ADDITIONAL EQUIPMENT

NOTE:

The starter should not be operated for more than 10-15 sec. If further operation is necessarry a pause of at least half a minute must be made before starting attempt is repeated.

Pls. note page 5 and 10 "Start instruction".

Installation: DV48



BUKH DISTRIBUTORS – WORLDWIDE

Fiala & Cia. S.R.L.	Tel: +54-11-4328-1474 / 6280
Av. Presidente Roque Saenz Peña 710	Fax: +54-11-4328-2838
Piso 3º "D"	E-mail: info@fialaycia.ar
1035 Buenos Aires	L mail. <u>imo e nalayela.ar</u>
ARGENTINA	
Bukh Diesel Australia Pty. Ltd.	Tel: +61-2-9525-0011
P.O. Box 448	Fax: +61-2-9526-1084
Caringbah, N.S.W. 1495	E-mail: sales@bukhdiesel.com.au
AUSTRALIA	Website: www.bukhdiesel.com.au
	Contact: Gary Townsend
Greenland Engineers & Tractors Company Ltd (GETCO)	Tel: +880-2-812164 / 812175
. , , ,	
GPO Box 541	Fax: +880-2-813319
Dhaka 100	E-mail: getco109@citechco.net
BANGLADESH	Contact: Syed Taskin Saleheen, Assistant Manager
Chimtec Ltd	Tel: +359-8882-80563
Baza Himsnab	Fax: +359-5483-0090
9181 Razdelna	E-mail: deian_tachev@yahoo.fr
Port Varna West 8211	Contact: Deian Tachev, Manager
BULGARIA	Johnson Dolan Taonov, managor
	Tel: 14 642 624 9400
Crinmar	Tel: +1-613-634-8100
873 Apple Down Drive	Fax: +1-613-634-8110
Kingston, Ontario K7P 1C7	E-mail: <u>crinmar@crinmar.com</u>
CANADA	Contact: Keith A Strutt
Chile Services Management	Tel: +56-32-210766 / 211652
1001 Francia Av.	Fax: +56-32-228995
Valparaíso	E-mail: andre.quint@csmchile.cl
CHILE	Website: www.csmchile.cl
Office	
	Contact: Andre Quint, Technical Manager
Fibronaval	Tel: +56-63-210869
Calle General Lagos № 1049	Fax: +56-63-208404
Valdivia	E-mail: fibronal@telsur.cl
CHILE	Contact: Jesús Brieva
BUKH CHINA OFFICE	Tel: +86-137-7158-5007
Jyangyin Bukh Int'l Trading Co., Ltd.	E-mail: lily@bukh.cn
Third Block of #310 Jinshan Road	Contact: Lily Meiliping
	Contact. Lify Meliphing
Shanguan Town, Jyangyin City	
Jiangsu Province 214400	
CHINA	
Forwin Company Ltd, Qinhuangdao Office	Tel: +86-335-5082-500
No 1-11, Nongken Building	Fax: +86-335-5085-036
Shanhaiguan Development Zone	E-mail: forwin@heinfo.net
Hebai	
CHINA 066206	
For Win Equipment & Engineering Co Ltd	Tel: +86-10-8851-5498
Beijing Office	Fax: +86-10-8851-7458
Room 205, House Hao Bai C2 Block Building	E-mail: <u>beijing@forwin.com.cn</u>
No 50 Xisanhuanbeilu	
Beijing	
CHINA 100044	
Forwin Company Ltd, Shanghai Office	Tel: +86-21-6504-5055
Room 201, No 23, Lane 1299,	Fax: +86-21-6504-49381
Zhou jiia zui Road	E-mail: forwin@uninet.com.cn
Shanghai	E-mail: shanghai@forwin.com.cn
CHINA 200082	=sin <u>strangtar Cratterinasinali</u>
Forwin Company Ltd, Guangzhou Office	Tel: +86-20-8135-6891
Room 1701, Block B5, Fuli Plaza	Fax: +86-20-8135-6896
8 Road Zhongshan, Liwan District	E-mail: forwin88@public.guangzhou.gd.cn
Guangzhu, Guangdong	
CHINA 510140	
Forwin Company Ltd, Tianjin Office	Tel: +86-22-6620-1973
Room 602, No 37	Fax: +86-22-6620-1509
Xiaoyuan Xincun, Teda	E-mail: forwin@starinfo.net.cn
Tianjin	
CHINA 300457	
Forwin Company Ltd, Dalian Office	Tel: +86-411-2719-395
1-2-3, No 155, Xue Shi Street	Fax: +86-411-2719-929
Zhon Shan District	E-mail: forwin@public.dl.lnpta.net.cn
Dalian, Liaoning	
CHINA 116001	

009W0227-R01 - 18 -

Forwin Company Ltd, Wuhan Office	Tel: +86-27-8885-1625
Room 2202, D. Tai Chang Flats	Fax: +86-27-8885-2147
518 Jiefang Road, wuchang	E-mail: forwin@lol365.com
Wuhan, Hubei	
CHINA	
Wei Marine Shanghai Co Ltd	Tel: +86-21-5132-7372 / 3 / 4 / 5 / 6 / 7
Room 19G, No 2000 Pudong Dadao Road	Fax: +86-21-5132-7368
Shanghai 200135	E-mail: infor@wei-marine.com
CHINA	E-mail: weiwendong@263.net.cn
Klydon d.o.o.	Tel: +385-52-501-553
Mrgani 9	Fax: +385-52-501-553
52352 Kanfanar	E-mail: info@klydon.hr
CROATIA	Website: www.klydon.hr
Imocom Ecuatoriana Cia. Ltda.	Tel: +593-2-447662
Casilla 17-17-292	Fax: +593-2-447664
Quito	E-mail: imocom@uio.satnet.net
ECUADOR	Contact: Peter Bachmann
Dolphin Marine Co	Tel: +20-3-4252179
66 Eltaweniate, Smouha	Fax: +20-3-4252179
Alexandria	E-mail: info@dolphin-marine.net
EGYPT	Contact: Hussien El Bagouri
Bukh Diesel (UK) Ltd.	Tel: +44-1202-668840
24 Benson Road	Fax: +44-1202-660713
Nuffield Industrial Estate	E-mail: bukhdiesel@diskmail.co.uk
Poole, Dorset BH17 0GB	Website: www.bukh.co.uk
ENGLAND	Contact: Al Pearson, Norman Griffiths
Beta Group OÜ	Tel: +372-6-517-576
Rannamoisa tee 4	Fax: +372-6-517-575
13519 Tallinn	E-mail: omar@paadimees.ee
ESTONIA	Contact: Omar Nelland
P/F Mekanik (P/F Olivar Rasmussen)	Tel: +298-447425
Postboks 72	Fax: +298-448021
Fjøruvegur	E-mail: mekanik@post.olivant.fo
FO-620 Runavik	L mail: mckanik@post.olivant.to
FAROE ISLANDS	
	T-1 -050 40 00544
Dan Andersson Fma.	Tel: +358-18-22514
Knappelstensvägen 8	Fax: +358-18-23515
22100 Mariehamn, Åland	E-mail: dan@marin-diesel.com
	E-mail: dan@marin-diesel.com Website: www.marin-diesel.com
22100 Mariehamn, Åland FINLAND	E-mail: dan@marin-diesel.com Website: www.marin-diesel.com Contact: Dan Andersson
22100 Mariehamn, Åland FINLAND DIAM'S	E-mail: dan@marin-diesel.com Website: www.marin-diesel.com Contact: Dan Andersson Tel: +33 4 92 19 50 89
22100 Mariehamn, Åland FINLAND	E-mail: dan@marin-diesel.com Website: www.marin-diesel.com Contact: Dan Andersson
22100 Mariehamn, Åland FINLAND DIAM'S	E-mail: dan@marin-diesel.com Website: www.marin-diesel.com Contact: Dan Andersson Tel: +33 4 92 19 50 89
22100 Mariehamn, Åland FINLAND DIAM'S Les Trois Rivières	E-mail: dan@marin-diesel.com Website: www.marin-diesel.com Contact: Dan Andersson Tel: +33 4 92 19 50 89 Fax: +33 4 93 47 65 11 E-mail: diams020@aol.com
22100 Mariehamn, Åland FINLAND DIAM'S Les Trois Rivières 410 Avenue Janvier Passero	E-mail: dan@marin-diesel.com Website: www.marin-diesel.com Contact: Dan Andersson Tel: +33 4 92 19 50 89 Fax: +33 4 93 47 65 11
22100 Mariehamn, Åland FINLAND DIAM'S Les Trois Rivières 410 Avenue Janvier Passero 06210 Mandelieu FRANCE	E-mail: dan@marin-diesel.com Website: www.marin-diesel.com Contact: Dan Andersson Tel: +33 4 92 19 50 89 Fax: +33 4 93 47 65 11 E-mail: diams020@aol.com Contact: Raymond Allo
22100 Mariehamn, Åland FINLAND DIAM'S Les Trois Rivières 410 Avenue Janvier Passero 06210 Mandelieu FRANCE Bukh-Bremen GmbH	E-mail: dan@marin-diesel.com Website: www.marin-diesel.com Contact: Dan Andersson Tel: +33 4 92 19 50 89 Fax: +33 4 93 47 65 11 E-mail: diams020@aol.com Contact: Raymond Allo Tel: +49-421-535070
22100 Mariehamn, Åland FINLAND DIAM'S Les Trois Rivières 410 Avenue Janvier Passero 06210 Mandelieu FRANCE Bukh-Bremen GmbH Ferdinand-Porsche-Str. 11	E-mail: dan@marin-diesel.com Website: www.marin-diesel.com Contact: Dan Andersson Tel: +33 4 92 19 50 89 Fax: +33 4 93 47 65 11 E-mail: diams020@aol.com Contact: Raymond Allo Tel: +49-421-535070 Fax: +49-421-53507-800
22100 Mariehamn, Åland FINLAND DIAM'S Les Trois Rivières 410 Avenue Janvier Passero 06210 Mandelieu FRANCE Bukh-Bremen GmbH Ferdinand-Porsche-Str. 11 28237 Bremen	E-mail: dan@marin-diesel.com Website: www.marin-diesel.com Contact: Dan Andersson Tel: +33 4 92 19 50 89 Fax: +33 4 93 47 65 11 E-mail: diams020@aol.com Contact: Raymond Allo Tel: +49-421-535070 Fax: +49-421-53507-800 E-mail: info@bukh-bremen.de
22100 Mariehamn, Åland FINLAND DIAM'S Les Trois Rivières 410 Avenue Janvier Passero 06210 Mandelieu FRANCE Bukh-Bremen GmbH Ferdinand-Porsche-Str. 11 28237 Bremen GERMANY	E-mail: dan@marin-diesel.com Website: www.marin-diesel.com Contact: Dan Andersson Tel: +33 4 92 19 50 89 Fax: +33 4 93 47 65 11 E-mail: diams020@aol.com Contact: Raymond Allo Tel: +49-421-535070 Fax: +49-421-53507-800 E-mail: info@bukh-bremen.de Website: www.bukh-bremen.de
22100 Mariehamn, Åland FINLAND DIAM'S Les Trois Rivières 410 Avenue Janvier Passero 06210 Mandelieu FRANCE Bukh-Bremen GmbH Ferdinand-Porsche-Str. 11 28237 Bremen GERMANY Viking Hellas Ltd	E-mail: dan@marin-diesel.com Website: www.marin-diesel.com Contact: Dan Andersson Tel: +33 4 92 19 50 89 Fax: +33 4 93 47 65 11 E-mail: diams020@aol.com Contact: Raymond Allo Tel: +49-421-535070 Fax: +49-421-53507-800 E-mail: info@bukh-bremen.de Website: www.bukh-bremen.de Tel: +30-210-413-4341 / 4459
22100 Mariehamn, Åland FINLAND DIAM'S Les Trois Rivières 410 Avenue Janvier Passero 06210 Mandelieu FRANCE Bukh-Bremen GmbH Ferdinand-Porsche-Str. 11 28237 Bremen GERMANY Viking Hellas Ltd 34 Asklipiou Street	E-mail: dan@marin-diesel.com Website: www.marin-diesel.com Contact: Dan Andersson Tel: +33 4 92 19 50 89 Fax: +33 4 93 47 65 11 E-mail: diams020@aol.com Contact: Raymond Allo Tel: +49-421-535070 Fax: +49-421-53507-800 E-mail: info@bukh-bremen.de Website: www.bukh-bremen.de Tel: +30-210-413-4341 / 4459 Fax: +30-210-419-0879
22100 Mariehamn, Åland FINLAND DIAM'S Les Trois Rivières 410 Avenue Janvier Passero 06210 Mandelieu FRANCE Bukh-Bremen GmbH Ferdinand-Porsche-Str. 11 28237 Bremen GERMANY Viking Hellas Ltd 34 Asklipiou Street 185 45 Piraeus	E-mail: dan@marin-diesel.com Website: www.marin-diesel.com Contact: Dan Andersson Tel: +33 4 92 19 50 89 Fax: +33 4 93 47 65 11 E-mail: diams020@aol.com Contact: Raymond Allo Tel: +49-421-535070 Fax: +49-421-53507-800 E-mail: info@bukh-bremen.de Website: www.bukh-bremen.de Tel: +30-210-413-4341 / 4459
22100 Mariehamn, Åland FINLAND DIAM'S Les Trois Rivières 410 Avenue Janvier Passero 06210 Mandelieu FRANCE Bukh-Bremen GmbH Ferdinand-Porsche-Str. 11 28237 Bremen GERMANY Viking Hellas Ltd 34 Asklipiou Street 185 45 Piraeus GREECE	E-mail: dan@marin-diesel.com Website: www.marin-diesel.com Contact: Dan Andersson Tel: +33 4 92 19 50 89 Fax: +33 4 93 47 65 11 E-mail: diams020@aol.com Contact: Raymond Allo Tel: +49-421-535070 Fax: +49-421-53507-800 E-mail: info@bukh-bremen.de Website: www.bukh-bremen.de Tel: +30-210-413-4341 / 4459 Fax: +30-210-419-0879 E-mail: info@vikinghellas.gr
22100 Mariehamn, Åland FINLAND DIAM'S Les Trois Rivières 410 Avenue Janvier Passero 06210 Mandelieu FRANCE Bukh-Bremen GmbH Ferdinand-Porsche-Str. 11 28237 Bremen GERMANY Viking Hellas Ltd 34 Asklipiou Street 185 45 Piraeus GREECE Clouds International B.V.	E-mail: dan@marin-diesel.com Website: www.marin-diesel.com Contact: Dan Andersson Tel: +33 4 92 19 50 89 Fax: +33 4 93 47 65 11 E-mail: diams020@aol.com Contact: Raymond Allo Tel: +49-421-535070 Fax: +49-421-53507-800 E-mail: info@bukh-bremen.de Website: www.bukh-bremen.de Website: www.bukh-bremen.de Tel: +30-210-413-4341 / 4459 Fax: +30-210-419-0879 E-mail: info@vikinghellas.gr
22100 Mariehamn, Åland FINLAND DIAM'S Les Trois Rivières 410 Avenue Janvier Passero 06210 Mandelieu FRANCE Bukh-Bremen GmbH Ferdinand-Porsche-Str. 11 28237 Bremen GERMANY Viking Hellas Ltd 34 Asklipiou Street 185 45 Piraeus GREECE Clouds International B.V. Handelsweg 5 a	E-mail: dan@marin-diesel.com Website: www.marin-diesel.com Contact: Dan Andersson Tel: +33 4 92 19 50 89 Fax: +33 4 93 47 65 11 E-mail: diams020@aol.com Contact: Raymond Allo Tel: +49-421-535070 Fax: +49-421-53507-800 E-mail: info@bukh-bremen.de Website: www.bukh-bremen.de Tel: +30-210-413-4341 / 4459 Fax: +30-210-419-0879 E-mail: info@vikinghellas.gr Tel: +31-348-551644 Fax: +31-348-550873
22100 Mariehamn, Åland FINLAND DIAM'S Les Trois Rivières 410 Avenue Janvier Passero 06210 Mandelieu FRANCE Bukh-Bremen GmbH Ferdinand-Porsche-Str. 11 28237 Bremen GERMANY Viking Hellas Ltd 34 Asklipiou Street 185 45 Piraeus GREECE Clouds International B.V. Handelsweg 5 a 3411 NZ Lopik	E-mail: dan@marin-diesel.com Website: www.marin-diesel.com Contact: Dan Andersson Tel: +33 4 92 19 50 89 Fax: +33 4 93 47 65 11 E-mail: diams020@aol.com Contact: Raymond Allo Tel: +49-421-535070 Fax: +49-421-53507-800 E-mail: info@bukh-bremen.de Website: www.bukh-bremen.de Website: www.bukh-bremen.de Tel: +30-210-413-4341 / 4459 Fax: +30-210-419-0879 E-mail: info@vikinghellas.gr Tel: +31-348-551644 Fax: +31-348-550873 E-mail: info@clouds.nl
22100 Mariehamn, Åland FINLAND DIAM'S Les Trois Rivières 410 Avenue Janvier Passero 06210 Mandelieu FRANCE Bukh-Bremen GmbH Ferdinand-Porsche-Str. 11 28237 Bremen GERMANY Viking Hellas Ltd 34 Asklipiou Street 185 45 Piraeus GREECE Clouds International B.V. Handelsweg 5 a	E-mail: dan@marin-diesel.com Website: www.marin-diesel.com Contact: Dan Andersson Tel: +33 4 92 19 50 89 Fax: +33 4 93 47 65 11 E-mail: diams020@aol.com Contact: Raymond Allo Tel: +49-421-535070 Fax: +49-421-53507-800 E-mail: info@bukh-bremen.de Website: www.bukh-bremen.de Tel: +30-210-413-4341 / 4459 Fax: +30-210-419-0879 E-mail: info@vikinghellas.gr Tel: +31-348-551644 Fax: +31-348-550873
22100 Mariehamn, Åland FINLAND DIAM'S Les Trois Rivières 410 Avenue Janvier Passero 06210 Mandelieu FRANCE Bukh-Bremen GmbH Ferdinand-Porsche-Str. 11 28237 Bremen GERMANY Viking Hellas Ltd 34 Asklipiou Street 185 45 Piraeus GREECE Clouds International B.V. Handelsweg 5 a 3411 NZ Lopik	E-mail: dan@marin-diesel.com Website: www.marin-diesel.com Contact: Dan Andersson Tel: +33 4 92 19 50 89 Fax: +33 4 93 47 65 11 E-mail: diams020@aol.com Contact: Raymond Allo Tel: +49-421-535070 Fax: +49-421-53507-800 E-mail: info@bukh-bremen.de Website: www.bukh-bremen.de Website: www.bukh-bremen.de Tel: +30-210-413-4341 / 4459 Fax: +30-210-419-0879 E-mail: info@vikinghellas.gr Tel: +31-348-551644 Fax: +31-348-550873 E-mail: info@clouds.nl Website: www.clouds.nl Contact: René Verzuu
22100 Mariehamn, Åland FINLAND DIAM'S Les Trois Rivières 410 Avenue Janvier Passero 06210 Mandelieu FRANCE Bukh-Bremen GmbH Ferdinand-Porsche-Str. 11 28237 Bremen GERMANY Viking Hellas Ltd 34 Asklipiou Street 185 45 Piraeus GREECE Clouds International B.V. Handelsweg 5 a 3411 NZ Lopik	E-mail: dan@marin-diesel.com Website: www.marin-diesel.com Contact: Dan Andersson Tel: +33 4 92 19 50 89 Fax: +33 4 93 47 65 11 E-mail: diams020@aol.com Contact: Raymond Allo Tel: +49-421-535070 Fax: +49-421-53507-800 E-mail: info@bukh-bremen.de Website: www.bukh-bremen.de Tel: +30-210-413-4341 / 4459 Fax: +30-210-419-0879 E-mail: info@vikinghellas.gr Tel: +31-348-551644 Fax: +31-348-550873 E-mail: info@clouds.nl Website: www.clouds.nl
22100 Mariehamn, Åland FINLAND DIAM'S Les Trois Rivières 410 Avenue Janvier Passero 06210 Mandelieu FRANCE Bukh-Bremen GmbH Ferdinand-Porsche-Str. 11 28237 Bremen GERMANY Viking Hellas Ltd 34 Asklipiou Street 185 45 Piraeus GREECE Clouds International B.V. Handelsweg 5 a 3411 NZ Lopik HOLLAND	E-mail: dan@marin-diesel.com Website: www.marin-diesel.com Contact: Dan Andersson Tel: +33 4 92 19 50 89 Fax: +33 4 93 47 65 11 E-mail: diams020@aol.com Contact: Raymond Allo Tel: +49-421-535070 Fax: +49-421-53507-800 E-mail: info@bukh-bremen.de Website: www.bukh-bremen.de Website: www.bukh-bremen.de Tel: +30-210-413-4341 / 4459 Fax: +30-210-419-0879 E-mail: info@vikinghellas.gr Tel: +31-348-551644 Fax: +31-348-550873 E-mail: info@clouds.nl Website: www.clouds.nl Contact: René Verzuu
22100 Mariehamn, Åland FINLAND DIAM'S Les Trois Rivières 410 Avenue Janvier Passero 06210 Mandelieu FRANCE Bukh-Bremen GmbH Ferdinand-Porsche-Str. 11 28237 Bremen GERMANY Viking Hellas Ltd 34 Asklipiou Street 185 45 Piraeus GREECE Clouds International B.V. Handelsweg 5 a 3411 NZ Lopik HOLLAND Marland Technical Services Ltd Room 702, Fortress Tower	E-mail: dan@marin-diesel.com Website: www.marin-diesel.com Contact: Dan Andersson Tel: +33 4 92 19 50 89 Fax: +33 4 93 47 65 11 E-mail: diams020@aol.com Contact: Raymond Allo Tel: +49-421-535070 Fax: +49-421-53507-800 E-mail: info@bukh-bremen.de Website: www.bukh-bremen.de Website: www.bukh-bremen.de Tel: +30-210-413-4341 / 4459 Fax: +30-210-419-0879 E-mail: info@vikinghellas.gr Tel: +31-348-551644 Fax: +31-348-550873 E-mail: info@clouds.nl Website: www.clouds.nl Contact: René Verzuu Tel: +852-2571-9322 Fax: +852-2806-3153
22100 Mariehamn, Åland FINLAND DIAM'S Les Trois Rivières 410 Avenue Janvier Passero 06210 Mandelieu FRANCE Bukh-Bremen GmbH Ferdinand-Porsche-Str. 11 28237 Bremen GERMANY Viking Hellas Ltd 34 Asklipiou Street 185 45 Piraeus GREECE Clouds International B.V. Handelsweg 5 a 3411 NZ Lopik HOLLAND Marland Technical Services Ltd Room 702, Fortress Tower 250 King's Road, Northpoint	E-mail: dan@marin-diesel.com Website: www.marin-diesel.com Contact: Dan Andersson Tel: +33 4 92 19 50 89 Fax: +33 4 93 47 65 11 E-mail: diams020@aol.com Contact: Raymond Allo Tel: +49-421-535070 Fax: +49-421-53507-800 E-mail: info@bukh-bremen.de Website: www.bukh-bremen.de Tel: +30-210-413-4341 / 4459 Fax: +30-210-419-0879 E-mail: info@vikinghellas.gr Tel: +31-348-551644 Fax: +31-348-550873 E-mail: info@clouds.nl Website: www.clouds.nl Contact: René Verzuu Tel: +852-2571-9322 Fax: +852-2806-3153 E-mail: lifeboat@marland.com.hk
22100 Mariehamn, Åland FINLAND DIAM'S Les Trois Rivières 410 Avenue Janvier Passero 06210 Mandelieu FRANCE Bukh-Bremen GmbH Ferdinand-Porsche-Str. 11 28237 Bremen GERMANY Viking Hellas Ltd 34 Asklipiou Street 185 45 Piraeus GREECE Clouds International B.V. Handelsweg 5 a 3411 NZ Lopik HOLLAND Marland Technical Services Ltd Room 702, Fortress Tower	E-mail: dan@marin-diesel.com Website: www.marin-diesel.com Contact: Dan Andersson Tel: +33 4 92 19 50 89 Fax: +33 4 93 47 65 11 E-mail: diams020@aol.com Contact: Raymond Allo Tel: +49-421-535070 Fax: +49-421-53507-800 E-mail: info@bukh-bremen.de Website: www.bukh-bremen.de Tel: +30-210-413-4341 / 4459 Fax: +30-210-419-0879 E-mail: info@vikinghellas.gr Tel: +31-348-551644 Fax: +31-348-550873 E-mail: info@clouds.nl Website: www.clouds.nl Contact: René Verzuu Tel: +852-2571-9322 Fax: +852-2806-3153 E-mail: lifeboat@marland.com.hk Website: www.marland.com.hk
22100 Mariehamn, Åland FINLAND DIAM'S Les Trois Rivières 410 Avenue Janvier Passero 06210 Mandelieu FRANCE Bukh-Bremen GmbH Ferdinand-Porsche-Str. 11 28237 Bremen GERMANY Viking Hellas Ltd 34 Asklipiou Street 185 45 Piraeus GREECE Clouds International B.V. Handelsweg 5 a 3411 NZ Lopik HOLLAND Marland Technical Services Ltd Room 702, Fortress Tower 250 King's Road, Northpoint HONG KONG SAR, CHINA	E-mail: dan@marin-diesel.com Website: www.marin-diesel.com Contact: Dan Andersson Tel: +33 4 92 19 50 89 Fax: +33 4 93 47 65 11 E-mail: diams020@aol.com Contact: Raymond Allo Tel: +49-421-535070 Fax: +49-421-53507-800 E-mail: info@bukh-bremen.de Website: www.bukh-bremen.de Tel: +30-210-413-4341 / 4459 Fax: +30-210-419-0879 E-mail: info@vikinghellas.gr Tel: +31-348-551644 Fax: +31-348-550873 E-mail: info@clouds.nl Website: www.clouds.nl Contact: René Verzuu Tel: +852-2571-9322 Fax: +852-2806-3153 E-mail: lifeboat@marland.com.hk Website: www.marland.com.hk Contact: Ken Hui, Director
22100 Mariehamn, Åland FINLAND DIAM'S Les Trois Rivières 410 Avenue Janvier Passero 06210 Mandelieu FRANCE Bukh-Bremen GmbH Ferdinand-Porsche-Str. 11 28237 Bremen GERMANY Viking Hellas Ltd 34 Asklipiou Street 185 45 Piraeus GREECE Clouds International B.V. Handelsweg 5 a 3411 NZ Lopik HOLLAND Marland Technical Services Ltd Room 702, Fortress Tower 250 King's Road, Northpoint HONG KONG SAR, CHINA	E-mail: dan@marin-diesel.com Website: www.marin-diesel.com Contact: Dan Andersson Tel: +33 4 92 19 50 89 Fax: +33 4 93 47 65 11 E-mail: diams020@aol.com Contact: Raymond Allo Tel: +49-421-535070 Fax: +49-421-53507-800 E-mail: info@bukh-bremen.de Website: www.bukh-bremen.de Tel: +30-210-413-4341 / 4459 Fax: +30-210-419-0879 E-mail: info@vikinghellas.gr Tel: +31-348-551644 Fax: +31-348-550873 E-mail: info@clouds.nl Website: www.clouds.nl Contact: René Verzuu Tel: +852-2571-9322 Fax: +852-2806-3153 E-mail: lifeboat@marland.com.hk Website: www.marland.com.hk Contact: Ken Hui, Director Tel: +354-566-6200
22100 Mariehamn, Åland FINLAND DIAM'S Les Trois Rivières 410 Avenue Janvier Passero 06210 Mandelieu FRANCE Bukh-Bremen GmbH Ferdinand-Porsche-Str. 11 28237 Bremen GERMANY Viking Hellas Ltd 34 Asklipiou Street 185 45 Piraeus GREECE Clouds International B.V. Handelsweg 5 a 3411 NZ Lopik HOLLAND Marland Technical Services Ltd Room 702, Fortress Tower 250 King's Road, Northpoint HONG KONG SAR, CHINA GO-ON ehf Reykjavikurvergur 68	E-mail: dan@marin-diesel.com Website: www.marin-diesel.com Contact: Dan Andersson Tel: +33 4 92 19 50 89 Fax: +33 4 93 47 65 11 E-mail: diams020@aol.com Contact: Raymond Allo Tel: +49-421-535070 Fax: +49-421-53507-800 E-mail: info@bukh-bremen.de Website: www.bukh-bremen.de Tel: +30-210-413-4341 / 4459 Fax: +30-210-419-0879 E-mail: info@clouds.nl Website: www.clouds.nl Contact: René Verzuu Tel: +852-2571-9322 Fax: +852-2806-3153 E-mail: iifeboat@marland.com.hk Website: www.marland.com.hk Contact: Ken Hui, Director Tel: +354-566-6200 Fax: +354-566-6262
22100 Mariehamn, Åland FINLAND DIAM'S Les Trois Rivières 410 Avenue Janvier Passero 06210 Mandelieu FRANCE Bukh-Bremen GmbH Ferdinand-Porsche-Str. 11 28237 Bremen GERMANY Viking Hellas Ltd 34 Asklipiou Street 185 45 Piraeus GREECE Clouds International B.V. Handelsweg 5 a 3411 NZ Lopik HOLLAND Marland Technical Services Ltd Room 702, Fortress Tower 250 King's Road, Northpoint HONG KONG SAR, CHINA GO-ON ehf Reykjavikurvergur 68 220 Hafnarfjordur	E-mail: dan@marin-diesel.com Website: www.marin-diesel.com Contact: Dan Andersson Tel: +33 4 92 19 50 89 Fax: +33 4 93 47 65 11 E-mail: diams020@aol.com Contact: Raymond Allo Tel: +49-421-535070 Fax: +49-421-53507-800 E-mail: info@bukh-bremen.de Website: www.bukh-bremen.de Website: www.bukh-bremen.de Tel: +30-210-413-4341 / 4459 Fax: +30-210-419-0879 E-mail: info@vikinghellas.gr Tel: +31-348-551644 Fax: +31-348-550873 E-mail: info@clouds.nl Website: www.clouds.nl Contact: René Verzuu Tel: +852-2571-9322 Fax: +852-2806-3153 E-mail: lifeboat@marland.com.hk Website: www.marland.com.hk Contact: Ken Hui, Director Tel: +354-566-6200 Fax: +354-566-6262 E-mail: goon@goon.is
22100 Mariehamn, Åland FINLAND DIAM'S Les Trois Rivières 410 Avenue Janvier Passero 06210 Mandelieu FRANCE Bukh-Bremen GmbH Ferdinand-Porsche-Str. 11 28237 Bremen GERMANY Viking Hellas Ltd 34 Asklipiou Street 185 45 Piraeus GREECE Clouds International B.V. Handelsweg 5 a 3411 NZ Lopik HOLLAND Marland Technical Services Ltd Room 702, Fortress Tower 250 King's Road, Northpoint HONG KONG SAR, CHINA GO-ON ehf Reykjavikurvergur 68	E-mail: dan@marin-diesel.com Website: www.marin-diesel.com Contact: Dan Andersson Tel: +33 4 92 19 50 89 Fax: +33 4 93 47 65 11 E-mail: diams020@aol.com Contact: Raymond Allo Tel: +49-421-535070 Fax: +49-421-53507-800 E-mail: info@bukh-bremen.de Website: www.bukh-bremen.de Website: www.bukh-bremen.de Tel: +30-210-413-4341 / 4459 Fax: +30-210-419-0879 E-mail: info@vikinghellas.gr Tel: +31-348-551644 Fax: +31-348-550873 E-mail: info@clouds.nl Website: www.clouds.nl Contact: René Verzuu Tel: +852-2571-9322 Fax: +852-2806-3153 E-mail: lifeboat@marland.com.hk Website: www.marland.com.hk Contact: Ken Hui, Director Tel: +354-566-6200 Fax: +354-566-6202 E-mail: goon@goon.is Website: www.goon.is
22100 Mariehamn, Åland FINLAND DIAM'S Les Trois Rivières 410 Avenue Janvier Passero 06210 Mandelieu FRANCE Bukh-Bremen GmbH Ferdinand-Porsche-Str. 11 28237 Bremen GERMANY Viking Hellas Ltd 34 Asklipiou Street 185 45 Piraeus GREECE Clouds International B.V. Handelsweg 5 a 3411 NZ Lopik HOLLAND Marland Technical Services Ltd Room 702, Fortress Tower 250 King's Road, Northpoint HONG KONG SAR, CHINA GO-ON ehf Reykjavikurvergur 68 220 Hafnarfjordur ICELAND	E-mail: dan@marin-diesel.com Website: www.marin-diesel.com Contact: Dan Andersson Tel: +33 4 92 19 50 89 Fax: +33 4 93 47 65 11 E-mail: diams020@aol.com Contact: Raymond Allo Tel: +49-421-535070 Fax: +49-421-53507-800 E-mail: info@bukh-bremen.de Website: www.bukh-bremen.de Website: www.bukh-bremen.de Tel: +30-210-413-4341 / 4459 Fax: +30-210-419-0879 E-mail: info@vikinghellas.gr Tel: +31-348-551644 Fax: +31-348-550873 E-mail: info@clouds.nl Website: www.clouds.nl Contact: René Verzuu Tel: +852-2571-9322 Fax: +852-2806-3153 E-mail: iifeboat@marland.com.hk Website: www.marland.com.hk Contact: Ken Hui, Director Tel: +354-566-6200 Fax: +354-566-6262 E-mail: goon@goon.is Website: www.goon.is Contact: Ármann R. Ulfarsson
22100 Mariehamn, Åland FINLAND DIAM'S Les Trois Rivières 410 Avenue Janvier Passero 06210 Mandelieu FRANCE Bukh-Bremen GmbH Ferdinand-Porsche-Str. 11 28237 Bremen GERMANY Viking Hellas Ltd 34 Asklipiou Street 185 45 Piraeus GREECE Clouds International B.V. Handelsweg 5 a 3411 NZ Lopik HOLLAND Marland Technical Services Ltd Room 702, Fortress Tower 250 King's Road, Northpoint HONG KONG SAR, CHINA GO-ON ehf Reykjavikurvergur 68 220 Hafnarfjordur ICELAND Samarth Engineering	E-mail: dan@marin-diesel.com Website: www.marin-diesel.com Contact: Dan Andersson Tel: +33 4 92 19 50 89 Fax: +33 4 93 47 65 11 E-mail: diams020@aol.com Contact: Raymond Allo Tel: +49-421-535070 Fax: +49-421-53507-800 E-mail: info@bukh-bremen.de Website: www.bukh-bremen.de Website: www.bukh-bremen.de Tel: +30-210-413-4341 / 4459 Fax: +30-210-419-0879 E-mail: info@vikinghellas.gr Tel: +31-348-551644 Fax: +31-348-550873 E-mail: info@clouds.nl Website: www.clouds.nl Contact: René Verzuu Tel: +852-2571-9322 Fax: +852-2806-3153 E-mail: lifeboat@marland.com.hk Website: www.marland.com.hk Contact: Ken Hui, Director Tel: +354-566-6200 Fax: +354-566-6200 Fax: +354-566-6262 E-mail: goon@goon.is Website: www.goon.is Contact: Ármann R. Ulfarsson Tel: +91-93-2228-8470
22100 Mariehamn, Åland FINLAND DIAM'S Les Trois Rivières 410 Avenue Janvier Passero 06210 Mandelieu FRANCE Bukh-Bremen GmbH Ferdinand-Porsche-Str. 11 28237 Bremen GERMANY Viking Hellas Ltd 34 Asklipiou Street 185 45 Piraeus GREECE Clouds International B.V. Handelsweg 5 a 3411 NZ Lopik HOLLAND Marland Technical Services Ltd Room 702, Fortress Tower 250 King's Road, Northpoint HONG KONG SAR, CHINA GO-ON ehf Reykjavikurvergur 68 220 Hafnarfjordur ICELAND Samarth Engineering 23, Dhumal House, 1st Carpenter Street	E-mail: dan@marin-diesel.com Website: www.marin-diesel.com Contact: Dan Andersson Tel: +33 4 92 19 50 89 Fax: +33 4 93 47 65 11 E-mail: diams020@aol.com Contact: Raymond Allo Tel: +49-421-535070 Fax: +49-421-53507-800 E-mail: info@bukh-bremen.de Website: www.bukh-bremen.de Tel: +30-210-413-4341 / 4459 Fax: +30-210-419-0879 E-mail: info@vikinghellas.gr Tel: +31-348-551644 Fax: +31-348-550873 E-mail: info@clouds.nl Website: www.clouds.nl Contact: René Verzuu Tel: +852-2571-9322 Fax: +852-2806-3153 E-mail: lifeboat@marland.com.hk Website: www.marland.com.hk Contact: Ken Hui, Director Tel: +354-566-6200 Fax: +354-566-6200 Fax: +354-566-6262 E-mail: goon@goon.is Website: www.goon.is Contact: Ármann R. Ulfarsson Tel: +91-93-2228-8470 Fax: +91-22-2496-5574
22100 Mariehamn, Åland FINLAND DIAM'S Les Trois Rivières 410 Avenue Janvier Passero 06210 Mandelieu FRANCE Bukh-Bremen GmbH Ferdinand-Porsche-Str. 11 28237 Bremen GERMANY Viking Hellas Ltd 34 Asklipiou Street 185 45 Piraeus GREECE Clouds International B.V. Handelsweg 5 a 3411 NZ Lopik HOLLAND Marland Technical Services Ltd Room 702, Fortress Tower 250 King's Road, Northpoint HONG KONG SAR, CHINA GO-ON ehf Reykjavikurvergur 68 220 Hafnarfjordur ICELAND Samarth Engineering	E-mail: dan@marin-diesel.com Website: www.marin-diesel.com Contact: Dan Andersson Tel: +33 4 92 19 50 89 Fax: +33 4 93 47 65 11 E-mail: diams020@aol.com Contact: Raymond Allo Tel: +49-421-535070 Fax: +49-421-53507-800 E-mail: info@bukh-bremen.de Website: www.bukh-bremen.de Tel: +30-210-413-4341 / 4459 Fax: +30-210-419-0879 E-mail: info@vikinghellas.gr Tel: +31-348-551644 Fax: +31-348-550873 E-mail: info@clouds.nl Website: www.clouds.nl Contact: René Verzuu Tel: +852-2571-9322 Fax: +852-2806-3153 E-mail: lifeboat@marland.com.hk Website: www.marland.com.hk Contact: Ken Hui, Director Tel: +334-566-6200 Fax: +354-566-6200 Fax: +354-566-6200 Fax: +354-566-6200 Fax: +391-93-2228-8470 Tel: +91-93-2228-8470
22100 Mariehamn, Åland FINLAND DIAM'S Les Trois Rivières 410 Avenue Janvier Passero 06210 Mandelieu FRANCE Bukh-Bremen GmbH Ferdinand-Porsche-Str. 11 28237 Bremen GERMANY Viking Hellas Ltd 34 Asklipiou Street 185 45 Piraeus GREECE Clouds International B.V. Handelsweg 5 a 3411 NZ Lopik HOLLAND Marland Technical Services Ltd Room 702, Fortress Tower 250 King's Road, Northpoint HONG KONG SAR, CHINA GO-ON ehf Reykjavikurvergur 68 220 Hafnarfjordur ICELAND Samarth Engineering 23, Dhumal House, 1st Carpenter Street	E-mail: dan@marin-diesel.com Website: www.marin-diesel.com Contact: Dan Andersson Tel: +33 4 92 19 50 89 Fax: +33 4 93 47 65 11 E-mail: diams020@aol.com Contact: Raymond Allo Tel: +49-421-535070 Fax: +49-421-53507-800 E-mail: info@bukh-bremen.de Website: www.bukh-bremen.de Tel: +30-210-413-4341 / 4459 Fax: +30-210-419-0879 E-mail: info@vikinghellas.gr Tel: +31-348-551644 Fax: +31-348-550873 E-mail: info@clouds.nl Website: www.clouds.nl Contact: René Verzuu Tel: +852-2571-9322 Fax: +852-2806-3153 E-mail: lifeboat@marland.com.hk Website: www.marland.com.hk Contact: Ken Hui, Director Tel: +354-566-6200 Fax: +354-566-6262 E-mail: goon@goon.is Website: www.goon.is Contact: Ármann R. Ulfarsson Tel: +91-93-2228-8470 Fax: +91-22-2496-5574
22100 Mariehamn, Åland FINLAND DIAM'S Les Trois Rivières 410 Avenue Janvier Passero 06210 Mandelieu FRANCE Bukh-Bremen GmbH Ferdinand-Porsche-Str. 11 28237 Bremen GERMANY Viking Hellas Ltd 34 Asklipiou Street 185 45 Piraeus GREECE Clouds International B.V. Handelsweg 5 a 3411 NZ Lopik HOLLAND Marland Technical Services Ltd Room 702, Fortress Tower 250 King's Road, Northpoint HONG KONG SAR, CHINA GO-ON ehf Reykjavikurvergur 68 220 Hafnarfjordur ICELAND Samarth Engineering 23, Dhumal House, 1 st Carpenter Street C P Tank	E-mail: dan@marin-diesel.com Website: www.marin-diesel.com Contact: Dan Andersson Tel: +33 4 92 19 50 89 Fax: +33 4 93 47 65 11 E-mail: diams020@aol.com Contact: Raymond Allo Tel: +49-421-535070 Fax: +49-421-53507-800 E-mail: info@bukh-bremen.de Website: www.bukh-bremen.de Tel: +30-210-413-4341 / 4459 Fax: +30-210-419-0879 E-mail: info@vikinghellas.gr Tel: +31-348-551644 Fax: +31-348-551644 Fax: +31-348-550873 E-mail: info@clouds.nl Website: www.clouds.nl Contact: René Verzuu Tel: +852-2571-9322 Fax: +852-2806-3153 E-mail: lifeboat@marland.com.hk Website: www.marland.com.hk Contact: Ken Hui, Director Tel: +354-566-6200 Fax: +354-566-6200 Fax: +354-566-6262 E-mail: goon@goon.is Website: www.goon.is Contact: Ármann R. Ulfarsson Tel: +91-93-2228-8470 Fax: +91-22-2496-5574 E-mail: info@samarthgroup.com

009W0227-R01 - 19 -

Bukhindo	Tel: +62-21-7973474
c/o Mr Armansyah	Fax: +62-21-7987294
Jl. Pengadegan Barat II/6	
Jakarta 12770	
INDONESIA	
Scandiesel Marine S.r.l.	Tel: +39-0321-777880
Via Coloredo 38	Fax: +39-0321-777959
28069 Trecate (NO)	E-mail: info@scandiesel.it
ITALY	Website: www.scandiesel.it
	Contact: Michele Ricci, Simone Castiglioni
Mizuno Marine Co Ltd	Tel: +81-6-6863-5233
1-12-15 Meishinguchi Toyonaka-City	Fax: +81-6-6863-5029
Osaka 561-0841	E-mail: mizuno@mizuno-marine.co.jp
JAPAN	Website: www.mizuno-marine.co.jp
	Contact: Nobuyuki Shimazaki
BNS KOREA Co.	Tel: +82-54-623-1100
#183, Nokdong-ri, Oedong-eup,	Fax: +82-54-623-1150
Gyeongju-si	E-mail: bnskorea@empal.com
Gyeongsangbuk-do 780-823	Website: www.bnskoreaco.com
KOREA	Contact: J.H. Lee, T.Y. Kim
GR Shipping	Tel: +370 46 312880
Minijos 2-207	Fax: +370 46 310785
Klaipeda 91234	E-mail: gediminas@Itap.It
LITHUANIA	Website: www.ltap.lt www.boating.lt
F : 0	Contact: Gediminas Ragauskas
Forwin Company Ltd, Macau Office	Tel: +853-705110
Estrada de sete Tanques, No 1441-D	Fax: +853-705113
Edf. Cypress Court	E-mail: forwin@macau.ctm.net
11-Andar-B	
Taipa	
MACAU	T 000 0005 0005
Amenkay Teknik Sdn Bhd	Tel: +603-8925-6085
23-1, Jalan Medan PB 3	Fax: +603-8925-6064
Seksyen 9, Bandar Baru Bangi	E-mail: info@amenkayteknik.com
43650 Selangor	Website: www.amenkayteknik.com
MALAYSIA	Contact: Rafiee Ismail
Rouget Ltee	Tel: +230-2626373
Mariamen Temple Road	Fax: +230-2626643
Cap Malheureux	E-mail: rouget@intnet.mu
MAURITIUS	Contact: R Permall
Somabri	Tel: +212-2-2312056 / 2445014
21, Boulevard Lahcen Ouidder	Fax: +212-2-2445051 / 2443801
Casablanca 20 200	E-mail: kelmo@casanet.net.ma
MOROCCO	Contact: Khaddach el Mostafa
The Engine Room Limited	Tel: +64-9-480-2248
34 Enterprise Street P.O. Box 34-0132	Fax: +64-9-480-2258
1	E-mail: theengineroom@xtra.co.nz
North Shore City 0746 Auckland	Website: www.theengineroom.co.nz
NEW ZEALAND	Contact: Andy Winter
	Tol: 147 270 62050
Univa AS	Tel: +47-370-62050 Fax: +47-370-62051
Tromøyveien 26 4841 Arendal	Fax: +47-370-62051 E-mail: kr@univa.no
NORWAY	Website: www.univa.no
NOUMAI	website: www.univa.no Contact: Svein Rasmussen / Kåre Rosland
EIN	Tel: +507-676-15423
	1 1 2 1 2 1 2 1 2 1 2 1 2 1 2 1 2 1 2 1
Electromecánica e Ingenieria S.A.	Fax: +507-265-7412
Altos de Panamá	E-mail: einsa.p@gmail.com
Torre Mcgregor Heights, T #4, PBA Panama	Website: www.ein-sa.com Contact: Javier Sánchez-Serrano
REPUBLIC OF PANAMA	
JCL	(Distributor for PANAMA, COLUMBIA, VENEZUELA) Tel: +48-58-5516631
J. Ciesielski Ltd	Fax: +48-58-5513966
UI. Armii Krajowej 116/3	E-mail: jcl@jcl.com.pl
81-824 Sopot	Contact: Jozef Ciesielski
POLAND	Somaol. 30201 Olosiolski
Valoil Lda.	Tel: +351-912-832420
Quinta do Valvite	Fax: +351-917-144098
Toledo	E-mail: ibarum.valoil@mail.telepac.pt
2530-771 Loureinha	Contact: Pedro Furtado, A. Teles
PORTUGAL	Somaol. 1 Outo 1 unado, 7. 16163
OOO "SPB Marine"	Tel: +7-812-458-8726
Office 310, 6, Vasi Alekseeva Str.	Fax: +7-812-335-6820
St-Petersburg 198188	Fax: +7-812-335-6820 E-mail: d.kutuzov@spbmarine.com
RUSSIA	Website: www.spbmarine.com
INCOOK	
	Contact: Dmitry Kutuzov

009W0227-R01 - 20 -

Triton Marine Industri Plat Lid No. 7. Tris Class (2004) SINGAPORE 608-59 Contact. 13. Ang SINGAPORE 608-59 SINGAPORE SINGAPOR		T= :
Alpha Industri Building	Triton Marine Industri Pte Ltd	Tel: +65-6773-0623 / 6272-6500
SINGAPORE 508599		
Civic International Pite Ltd		E-mail: tritonmarine@singnet.com.sg
Sa Banch Place Fax 465-8861-5099 Singapoe 629952 E-mail: place keong chia@civit.com.sg Singapoe 629952 E-mail: place 629952 Singapoe 629952 Singap	SINGAPORE 608599	Contact: J.S. Ang
Singapoe 629952 E-mail: cheer.keonar_chief.com.as	Civic International Pte Ltd	Tel: +65-6861-7633
Since Final Counted Sender Counted	38 Benoi Place	
Contact: Chia Chee Keong / Han Jock Kwong	Singapoe 629952	E-mail: chee_keong_chia@civic.com.sg
Reppel Sea Scan Pte Ltd	SINGAPORE	E-mail: civicint@singnet.com.sg
No. 44 Benoi Road Fax. 465-683-6980 Singapore 629904 E-mail: _benv_il@kopoplesascan.com E-m		Contact: Chia Chee Keong / Han Jock Kwong
No. 44 Benoi Road Fax. 465-683-6980 Singapore 629904 E-mail: _benv_il@kopoplesascan.com E-m	Keppel Sea Scan Pte Ltd	Tel: +65-6863-0788
Email: sherry.ii@keopeleasean.com		Fax: +65-6863-6960
Sunchar Marine Workshops CC	Singapore 629904	E-mail: sherry.li@keppelseascan.com
Southern Marine Workshops CC		
3 Carlisle Street, Paarden Eiland		
Cape Town, 7405		
Website: www.southermanne.co.za		
Menez Conesa S.L. Tel: 49-80-259849 / 23952		
Jiménez Conesa S.L.	OCCITIAL NICA	
Puerto Pesquero s/n Fax: 434-950-264926	liménoz Conogo C I	
SPAIN Contact: Rafael Jimmenze Book		
Nativation Contact: Rafael Jiménez Boix		
Natura Toni Socias S.L.		
Plaza Navegación 6	9.1	
E-mail: toni@dinate.net		
Website: www.dinatec.net		
Contact: Antonio Socias		
Industrial & Marine Development Co (Pvt) Ltd	SPAIN	
9.3 #6, Rajakeeya Mawata		
Colombo 7		
SRI LANKA	9/3, #6, Rajakeeya Mawata	Fax: +94-1-685782
Bos6 Motor AB	Colombo 7	E-mail: imadco@sltnet.lk
Box 6053	SRI LANKA	Contact: Kithsiri De Silva
181 06 Lidings	Bosö Motor AB	Tel: +46-876-71940
Contact: Robin Carlsson	Box 6053	Fax: +46-873-17169
Contact: Robin Carlsson	181 06 Lidingö	E-mail: bosomotor@gmail.com
Marindiesel Tel: +46-31-293-058 Eax: +46-31-694-111		
Fax: +46-31-694-111	Marindiesel	
### SWEDEN Min Sen Machinery Co, Ltd Tel: +66-2-6211000 Fax: +66-2-6211000 Website: www.minsen.co.th Contact: Taiwee Techatoryanon GEPA Fiberglass Tel: +90-216-392-3936 Fax: +1-410-867-3366 Fa		
SWEDEN Tel: +66-2-6211000 Min Sen Machinery Co, Ltd Tel: +66-2-6211009 777 Mahachai Road Fax: +66-2-6211049 / 2252877 Wangburapapirom E-mail: sawee@minsen.co.th Pranakorn Bangkok 10200 Website: www.nissen.co.th THAILAND Contact: Tawee Techatonyanon GEPA Fiberglass Tel: +90-216-392-9396 Tersane Yolu, Yan Sanayi Bölgesi Fax: +90-216-392-9758 / 2064 Aydintepe (P O Box 7) Tuzla E-mail: info@gepafiberglass.com 81700 Istanbul Website: www.genafiberglass.com TURKEY Contact: Alp Özalp, President SOLAS Marine Services Co (L.L.C.) Tel: +971-4-3241-700 P O Box 25445 Fax: +971-4-3241-804 Dubai E-mail: info@solasmarine.com UNITED ARAB EMIRATES Website: www.solasmarine.com Uruguayan Marine Safety Ltd Tel: +598-2-924-6025 Arturo Lezama 2228 Fax: +598-2-924-6025 Tarkura Lezama 2228 Fax: +598-2-924-6025 Verbustie: www.solasmarine.com Website: www.newn.com.uy URUGUAY Website: www.solasmarine.com.uy Waterway Diesel Center Inc. Tel: +1-110-867-2182 / 1		1 ax. 110 01 001 111
Min Sen Machinery Co, Ltd		
777 Mahachai Road Fax: +66-2-6211049 / 2252877 Wangburapapirom E-mail: tawee@minsen.co.th Pranakorn Bangkok 10200 Website: www.minsen.co.th THAILAND Contact: Tawee Techatonyanon GEPA Fiberglass Tel: +90-216-392-7758 / 2064 Tersane Yolu, Yan Sanayi Bölgesi Fax: +90-216-392-7758 / 2064 Aydintepe (P O Box 7) Tuzla E-mail: info@gepafiberglass.com 81700 Istanbul Website: www. gepafiberglass.com TURKEY Contact: Alp Özalp, President SOLAS Marine Services Co (L.L.C.) Tel: +971-4-3241-700 P O Box 25445 Fax: +971-4-3241-804 Dubai E-mail: info@solasmarine.com UNITED ARAB EMIRATES Website: www.solasmarine.com Uruguayan Marine Safety Ltd Tel: +598-2-924-6025 Arturo Lezama 2228 Fax: +598-2-924-4038 1800 Montevideo E-mail: weserve@ums.com.uy URUGUAY Website: www.ums.com.uy Waterway Diesel Center Inc. Tel: +1-410-867-2182 / +1-44-3871-6256 P.O. Box 97 Fax: +1-173-923-1671 Deale, Maryland 20751-0097 E-mail: weserve@urerioverizon.net USA Tel: +1-1310		Tel: ±66-2-6211000
Vangburapapirom		
Pranakorn Bangkok 10200 Website: www.minsen.co.th THAILAND Contact: Tawee Techatonyanon GEPA Fiberglass Tel: ±90-216-392-9396 Tersane Yolu, Yan Sanayi Bölgesi Fax: ±90-216-392-7758 / 2064 Aydintepe (P O Box 7) Tuzla E-mail: info@gepafiberglass.com 81700 Istanbul Website: www.qepafiberglass.com TURKEY Contact: Alp Ozalp, President SOLAS Marine Services Co (L.L.C.) Tel: ±971-4-3241-700 P O Box 25445 Fax: ±971-4-3241-804 Dubai E-mail: info@solasmarine.com UNITED ARAB EMIRATES Website: www.us.solasmarine.com Uruguayan Marine Safety Ltd Tel: ±598-2-924-6025 Arturo Lezama 2228 Fax: ±598-2-924-4038 1800 Montevideo E-mail: weserve@ums.com.uy URUGUAY Website: www.ums.com.uy Vaterway Diesel Center Inc. Tel: ±1-410-867-2182 / ±1-44-3871-6256 P.O. Box 97 Fax: ±1-410-867-3366 Deale, Maryland 20751-0097 E-mail: info@laraven@verizon.net USA Contact: Davis H. Craven Alexander / Ryan Marine & Safety Co Tel: ±1-1719-923-1671 P.O Box 9363 Fax: ±1-310-		
THAILAND Contact: Tawee Techatonyanon		
Tel: +90-216-392-9396 Fax: +90-216-392-9396 Fax: +90-216-392-9396 Fax: +90-216-392-7758 / 2064 Aydintepe (P O Box 7) Tuzla E-mail: info@gepafiberglass.com Website: www.gepafiberglass.com Website: www.gepafiberglass.com Website: www.gepafiberglass.com TURKEY Contact: Alp Ozap, President SOLAS Marine Services Co (L.L.C.) Tel: +971-4-3241-700 Fax: +971-4-3241-804 E-mail: info@solasmarine.com Website: www.gepafiberglass.com UNITED ARAB EMIRATES E-mail: info@solasmarine.com Website: www.gepafiberglass.com Contact: P S Kamath, S Prabhu Uruguayan Marine Safety Ltd Tel: +598-2-924-6025 Fax: +598-2-924-4938 E-mail: seestive glums.com.uy Website: www.ums.com.uy Contact: P S Kamath, S Prabhu Website: www.ums.com.uy Contact: Alberto Zambrana Waterway Diesel Center Inc. Tel: +1-410-867-3366 E-mail: jdcraven@verizon.net USA Contact: Davis H. Craven		
Fax: +90-216-392-7758 / 2064		·
Aydintepe (P O Box 7) Tuzla E-mail: info@gepafiberglass.com 81770 Istanbul Website: www.gepafiberglass.com TURKEY Contact: Alp Ozalp, President SOLAS Marine Services Co (L.L.C.) Tel: +971-4-3241-700 P O Box 25445 Fax: +971-4-3241-804 Dubai E-mail: info@solasmarine.com UNITED ARAB EMIRATES Website: www.solasmarine.com Unuguayan Marine Safety Ltd Tel: +598-2-924-6025 Arturo Lezama 2228 Fax: +598-2-924-4938 11800 Montevideo E-mail: weserve@ums.com.uy URUGUAY Website: www.ums.com.uy Waterway Diesel Center Inc. Tel: +1-410-867-2182 / +1-44-3871-6256 P.O. Box 97 Fax: +1-410-867-3366 Deale, Maryland 20751-0097 E-mail: idcraven@verizon.net USA Contact: Davis H. Craven Alexander / Ryan Marine & Safety Co Tel: +1-713-923-1671 P O Box 9363 Fax: +1-713-923-1972 Houston, Texas 77261-9363 E-mail: sales@alexanderryan.com USA Website: www.alexanderryan.com L.A. Maritime Services, Inc. Tel: +1-310-518-1718 327 Lecouvreur Avenue Fax: +1-310-549-1122<		
## Website: www.qepafiberglass.com Contact: Alp Özalp, President ## SOLAS Marine Services Co (L.L.C.) ## PO Box 254445 ## PO Box 25445 ## Po Box 25446 ## Po Box 25445 ## Po Box 25446 ##		
TURKEY Contact: Ālp Özalp, President SOLAS Marine Services Co (L.L.C.) Tel: +971-4-3241-700 P O Box 25445 Fax: +971-4-3241-804 Dubai E-mail: info@solasmarine.com UNITED ARAB EMIRATES Website: www.solasmarine.com Uruguayan Marine Safety Ltd Tel: +598-2-924-6025 Arturo Lezama 2228 Fax: +598-2-924-4938 11800 Montevideo E-mail: weserve@ums.com.uy URUGUAY Website: www.ums.com.uy Waterway Diesel Center Inc. Tel: +1-410-867-2182 / +1-44-3871-6256 P.O. Box 97 Fax: +1-410-867-3366 Deale, Maryland 20751-0097 E-mail: jdcraven@verizon.net USA Contact: Davis H. Craven Alexander / Ryan Marine & Safety Co Tel: +1-713-923-1671 P O Box 9363 Fax: +1-713-923-1671 Houston, Texas 77261-9363 E-mail: sales@alexanderryan.com USA Website: www.alexanderryan.com L.A. Maritime Services, Inc. Tel: +1-310-518-1718 327 Lecouvreur Avenue Fax: +1-310-549-1122 Los Angeles, CA 90744 E-mail: info@la-maritime.com USA		
Tel: +971-4-3241-700		
P O Box 25445 Fax: +971-4-3241-804 E-mail: info@solasmarine.com		
E-mail: info@solasmarine.com		
UNITED ARAB EMIRATES Website: www.solasmarine.com Contact: P S Kamath, S Prabhu Uruguayan Marine Safety Ltd Tel: +598-2-924-6025 Arturo Lezama 2228 Fax: +598-2-924-4938 11800 Montevideo E-mail: weserve@ums.com.uy URUGUAY Website: www.ums.com.uy Vaterway Diesel Center Inc. Tel: +1-410-867-2182 / +1-44-3871-6256 P.O. Box 97 Fax: +1-410-867-3366 Deale, Maryland 20751-0097 E-mail: jdcraven@verizon.net USA Contact: Davis H. Craven Alexander / Ryan Marine & Safety Co Tel: +1-713-923-1671 P O Box 9363 Fax: +1-713-923-1972 Houston, Texas 77261-9363 E-mail: sales@alexanderryan.com USA Website: www.alexanderryan.com L.A. Maritime Services, Inc. Tel: +1-310-518-1718 327 Lecouvreur Avenue Fax: +1-310-549-1122 Los Angeles, CA 90744 E-mail: info@la-maritime.com USA Website: www.la-maritime.com		
Contact: P S Kamath, S Prabhu		
Uruguayan Marine Safety Ltd Tel: +598-2-924-6025 Arturo Lezama 2228 Fax: +598-2-924-4938 11800 Montevideo E-mail: weserve@ums.com.uy URUGUAY Website: www.ums.com.uy Contact: Alberto Zambrana Tel: +1-410-867-2182 / +1-44-3871-6256 P.O. Box 97 Fax: +1-410-867-3366 Deale, Maryland 20751-0097 E-mail: jdcraven@verizon.net USA Contact: Davis H. Craven Alexander / Ryan Marine & Safety Co Tel: +1-713-923-1671 P O Box 9363 Fax: +1-713-923-1972 Houston, Texas 77261-9363 E-mail: sales@alexanderryan.com USA Website: www.alexanderryan.com L.A. Maritime Services, Inc. Tel: +1-310-518-1718 327 Lecouvreur Avenue Fax: +1-310-549-1122 Los Angeles, CA 90744 E-mail: info@la-maritime.com USA Website: www.la-maritime.com	UNITED ARAB EMIRATES	
Arturo Lezama 2228 11800 Montevideo URUGUAY Website: www.ums.com.uy Website: www.ums.com.uy Contact: Alberto Zambrana Waterway Diesel Center Inc. Tel: +1-410-867-2182 / +1-44-3871-6256 Fax: +1-410-867-3366 Deale, Maryland 20751-0097 Deale, Maryland 20751-0097 E-mail: jdcraven@verizon.net Contact: Davis H. Craven Alexander / Ryan Marine & Safety Co Tel: +1-713-923-1671 P O Box 9363 Fax: +1-713-923-1972 Houston, Texas 77261-9363 USA Tel: +1-310-518-1718 Tel: +1-310-518-1718 Tel: +1-310-549-1122 Los Angeles, CA 90744 USA Website: www.la-maritime.com Website: www.la-maritime.com Website: www.la-maritime.com		·
11800 Montevideo	,	
URUGUAY Website: www.ums.com.uy Contact: Alberto Zambrana Waterway Diesel Center Inc. Tel: +1-410-867-2182 / +1-44-3871-6256 P.O. Box 97 Fax: +1-410-867-3366 Deale, Maryland 20751-0097 E-mail: jdcraven@verizon.net USA Contact: Davis H. Craven Alexander / Ryan Marine & Safety Co Tel: +1-713-923-1671 P O Box 9363 Fax: +1-713-923-1972 Houston, Texas 77261-9363 E-mail: sales@alexanderryan.com USA Website: www.alexanderryan.com L.A. Maritime Services, Inc. Tel: +1-310-518-1718 327 Lecouvreur Avenue Fax: +1-310-549-1122 Los Angeles, CA 90744 E-mail: info@la-maritime.com USA Website: www.la-maritime.com	Arturo Lezama 2228	
Contact: Alberto Zambrana	11800 Montevideo	
Waterway Diesel Center Inc. Tel: +1-410-867-2182 / +1-44-3871-6256 P.O. Box 97 Fax: +1-410-867-3366 Deale, Maryland 20751-0097 E-mail: jdcraven@verizon.net USA Contact: Davis H. Craven Alexander / Ryan Marine & Safety Co Tel: +1-713-923-1671 P O Box 9363 Fax: +1-713-923-1972 Houston, Texas 77261-9363 E-mail: sales@alexanderryan.com USA Website: www.alexanderryan.com L.A. Maritime Services, Inc. Tel: +1-310-518-1718 327 Lecouvreur Avenue Fax: +1-310-549-1122 Los Angeles, CA 90744 E-mail: info@la-maritime.com USA Website: www.la-maritime.com	URUGUAY	Website: www.ums.com.uy
P.O. Box 97 Fax: +1-410-867-3366 Deale, Maryland 20751-0097 E-mail: jdcraven@verizon.net USA Contact: Davis H. Craven Alexander / Ryan Marine & Safety Co Tel: +1-713-923-1671 P O Box 9363 Fax: +1-713-923-1972 Houston, Texas 77261-9363 E-mail: sales@alexanderryan.com USA Website: www.alexanderryan.com L.A. Maritime Services, Inc. Tel: +1-310-518-1718 327 Lecouvreur Avenue Fax: +1-310-549-1122 Los Angeles, CA 90744 E-mail: info@la-maritime.com USA Website: www.la-maritime.com		Contact: Alberto Zambrana
P.O. Box 97 Fax: +1-410-867-3366 Deale, Maryland 20751-0097 E-mail: jdcraven@verizon.net USA Contact: Davis H. Craven Alexander / Ryan Marine & Safety Co Tel: +1-713-923-1671 P O Box 9363 Fax: +1-713-923-1972 Houston, Texas 77261-9363 E-mail: sales@alexanderryan.com USA Website: www.alexanderryan.com L.A. Maritime Services, Inc. Tel: +1-310-518-1718 327 Lecouvreur Avenue Fax: +1-310-549-1122 Los Angeles, CA 90744 E-mail: info@la-maritime.com USA Website: www.la-maritime.com	Waterway Diesel Center Inc.	Tel: +1-410-867-2182 / +1-44-3871-6256
Deale, Maryland 20751-0097 USA Alexander / Ryan Marine & Safety Co P O Box 9363 Houston, Texas 77261-9363 F-ax: +1-713-923-1972 F-mail: sales@alexanderryan.com Website: www.alexanderryan.com USA L.A. Maritime Services, Inc. Tel: +1-310-518-1718 327 Lecouvreur Avenue Fax: +1-310-549-1122 Los Angeles, CA 90744 USA E-mail: info@la-maritime.com Website: www.la-maritime.com		
USA Contact: Davis H. Craven Alexander / Ryan Marine & Safety Co Tel: +1-713-923-1671 P O Box 9363 Fax: +1-713-923-1972 Houston, Texas 77261-9363 E-mail: sales@alexanderryan.com USA Website: www.alexanderryan.com L.A. Maritime Services, Inc. Tel: +1-310-518-1718 327 Lecouvreur Avenue Fax: +1-310-549-1122 Los Angeles, CA 90744 E-mail: info@la-maritime.com USA Website: www.la-maritime.com		E-mail: jdcraven@verizon.net
Alexander / Ryan Marine & Safety Co Tel: +1-713-923-1671 P O Box 9363 Fax: +1-713-923-1972 Houston, Texas 77261-9363 E-mail: sales@alexanderryan.com USA Website: www.alexanderryan.com L.A. Maritime Services, Inc. Tel: +1-310-518-1718 327 Lecouvreur Avenue Fax: +1-310-549-1122 Los Angeles, CA 90744 E-mail: info@la-maritime.com USA Website: www.la-maritime.com		
P O Box 9363 Fax: +1-713-923-1972 Houston, Texas 77261-9363 E-mail: sales@alexanderryan.com USA Website: www.alexanderryan.com L.A. Maritime Services, Inc. Tel: +1-310-518-1718 327 Lecouvreur Avenue Fax: +1-310-549-1122 Los Angeles, CA 90744 E-mail: info@la-maritime.com USA Website: www.la-maritime.com		
Houston, Texas 77261-9363 USA L.A. Maritime Services, Inc. 327 Lecouvreur Avenue Los Angeles, CA 90744 USA E-mail: sales@alexanderryan.com Website: www.alexanderryan.com Tel: +1-310-518-1718 Fax: +1-310-549-1122 E-mail: info@la-maritime.com Website: www.la-maritime.com		
USA Website: www.alexanderryan.com L.A. Maritime Services, Inc. 327 Lecouvreur Avenue Los Angeles, CA 90744 USA Website: www.alexanderryan.com Fax: +1-310-518-1718 Fax: +1-310-549-1122 E-mail: info@la-maritime.com Website: www.la-maritime.com		
L.A. Maritime Services, Inc. 327 Lecouvreur Avenue Los Angeles, CA 90744 USA Tel: +1-310-518-1718 Fax: +1-310-549-1122 E-mail: info@la-maritime.com Website: www.la-maritime.com	1	-
327 Lecouvreur Avenue Fax: +1-310-549-1122 Los Angeles, CA 90744 E-mail: info@la-maritime.com USA Website: www.la-maritime.com		
Los Angeles, CA 90744 E-mail: info@la-maritime.com Website: www.la-maritime.com	1	
Website: www.la-maritime.com		
Contact: Sonia L. Brown	USA	
		Contact. Sonia L. Diowii

009W0227-R01 - 21 -

General Terms of Sale and Delivery

1. Introduction

The terms of sale and delivery specified below shall apply to all quotations, orders and consignments unless otherwise specified in any other written agreement.

2. Quotations

Quotations shall be subject to confirmation and the goods being unsold. Bukh A/S reserves the right to change unconfirmed quotations without notice. The prices stated are exclusive of value-added tax and other duties.

3. Orders

Any order shall be confirmed in writing by Bukh A/S in order that an agreement on consignments can be considered as binding.

The order will be delivered at a confirmed price subject to price increases resulting from changes in trade conditions, duties, rates of exchange, raw material supplies and similar conditions.

Cancellation will only be accepted as per arrangement and against payment of expenses incurred.

Illustrations, dimensioned sketches, as well as the contents of leaflets, catalogues, circular letters, etc are approximate and with no binding effect.

When carrying out the order, Bukh A/S reserves the right to make any changes which are deemed necessary from a technical point of view.

4. Terms of Delivery

Delivery will be "ex works" (Incoterms 2010), unless otherwise agreed.

Bukh A/S shall not be responsible for delays or obstacles due to force majeure, for example labour conflicts, fires, currency restrictions, shortage of labour and means of transport, general scarcity of goods, restrictions on power and flaws in consignments from subsuppliers or delay in such consignments, or any other conditions beyond the influence and control of Bukh A/S as well as delay caused by the customer not having supplied sufficient technical information punctually.

If the customer fails to observe the terms stipulated for payment of the purchase price, Bukh A/S shall be under no obligation to make delivery.

Bukh A/S shall not pay any damages for delays in delivery.

5. Packaging

Packaging is included in the price of the product and will not be taken back.

6. Payment

Payment for all consignments shall be made directly to Bukh A/S, Krusaa, Denmark.

The customer shall not be entitled to withhold payment because of any counterclaims.

If payment should be effected later than the stipulated settling date, interest shall be paid on overdue payments at the rate of 1.5 per cent per month or fraction of a month. Bukh A/S reserves the right to change the rate of interest.

Any consignment shall remain the property of Bukh A/S until payment has been made in full, and the customer must keep the consignment insured against fire and damage - in case of marine plant, against sea risk - at the total new value from the date of shipment from the factory and until full payment has been effected.

7. Remedying Defects

If the consignment should prove defective, Bukh A/S undertakes during the first 24 months after the consignment has been put into service, however, not beyond 30 months from the day the consignment is reported to be ready for shipment, in the case of spare parts, however, 3 months from shipment, to remedy defects which are due to faulty design, materials or workmanship. However, the obligation to remedy defects is conditional on the operating conditions contained or provided in the agreement being observed and the consignment being used and operated correctly. Defects which are due to 1) improper storage before or during installation, 2) insufficient maintenance, 3) incorrect installation by the customer, 4) changes of the consignment carried out without the written consent of Bukh A/S, 5) incorrect or inexpedient repairs made by the customer or others, 6) normal wear or deterioration, rust, corrosion, deposits caused by water, foreign matter in pipes or the use of unsuitable oils, shall not be covered by Bukh A/S's obligation to remedy defects.

Unless otherwise stipulated, all transport and mounting of defective, repaired and replaced equipment shall be at the customer's account and risk.

Parts of the consignment which are not manufactured by Bukh A/S will only be replaced to the extent that Bukh A/S is compensated for them by the subsupplier. Bukh A/S' liability for defects is limited to the abovementioned obligation. Bukh A/S shall only pay damages if it is proved that the loss caused by the defect is due to gross negligence or intentional circumstances on the part of Bukh A/S. Bukh A/S shall in no circumstances be held liable for operation loss, loss of profits or any indirect damage.

8. Arbitration

Any disputes are to be settled according to Danish law by arbitration in Copenhagen according to the rules of the International Chamber of Commerce and in accordance with the Danish Act on Arbitration of 1972.

009W0227-R01 - 22 -